





CERTIFIED
MANAGEMENT SYSTEM
ISO 9001:2015

"I just wanted to let you know that we love the MI-XHUB heavy duty no hub coupling for the no-hub cast iron installation. They seem to go together with more ease than other couplings. The field has mentioned to me many times to get my hands on the MI-XHUB instead of other brands. The availability has always been there for us."

- Richard Barnes, Project Manager/Estimator at Walton Plumbing, Houston, TX

NH-2019

Go to
www.mifab.com
for the most
current product
specification
sheets.



Couplings LIT-044





TABLE OF CONTENTS

| | DISCOUNT | | DISCOUNT |
|-------------------------------------|-----------------------------------------|-----------------------------------------|----------|
| MI-HUB and MI-XHUB Cross Reference4 | | C1440-NH1 | 3 |
| MI-HUB and MI-XHUB List Prices4 | | MI-ELB1 | 4 |
| MI-HUB-ARC5 | | MI-TEE1 | 4 |
| MI-HUB-ARC-CL5 | | MI-HUB Specification Sheet1 | 6 |
| MI-FLEX6 | | MI-HUB Features and Benefits1 | 7 |
| MI-FLEX-CC7 | | MI-HUB Installation Instructions1 | 8 |
| MI-FLEX-CL7 | | MI-HUB - IAPMO Certificate of Listing1 | 9 |
| MI-FLEX-EXP8 | *************************************** | MI-HUB - CSA Certificate of Compliance2 | 0 |
| MI-HUB-TRS8 | | MI-HUB - CSA Certificate of Compliance2 | 1 |
| MI-HUB-TR9 | | MI-XHUB Specification Sheet2 | 2 |
| MI-HUB-TRC9 | | MI-XHUB Features and Benefits2 | 3 |
| MI-HUB-TRP10 | | MI-XHUB Installation Instructions2 | 4 |
| MI-HUB-TRT10 | | MI-XHUB - IAPMO Certificate of Listing2 | 5 |
| MI-HUB-TRCC11 | | MI-XHUB - FM1680-1989 Test Report2 | 6 |
| MI-HUB-TRTW 11 | | MI-HUB vs. MI-XHUB applications2 | 7 |
| MI-FLEX-DTC12 | | Required Use of Hangers and Supports2 | 7 |
| MI-FLEX-DISH12 | | MI-TORQUE2 | 8 |
| MI-EC | | MI-HUB and MI-XHUB Project References2 | 9 |
| MI-EC-HB | | • | |

"Winsupply of San Diego has been ordering MIFAB MI-HUB no hub couplings for at least the past two years. We find the ordering process simple and smooth and the receiving process seamless and accurate. They have been a pleasure to work with." — David Meinung, Purchasing Manager, WINSUPPLY, San Diego, CA

TERMS AND CONDITIONS

WHOLESALE DISCOUNT: Contact MIFAB® or your local representative for your applicable discount structure.

FREIGHT ALLOWANCE: Ex Works, MIFAB's Chicago, Illinois Factory or Manufacturer Representative's warehouse with full motor freight allowed on shipments of \$3,500.00 Net or more, within the continental U.S.A. or Canada, except Alaska, Hawaii and Puerto Rico. MIFAB® reserves the right to choose the carrier and route of shipment. Alaska: Ex Works, Seattle, WA. Hawaii: Freight allowed on shipments of \$3,500.00 or more only when shipped from West Coast, U.S. Puerto Rico: Ex Works, Miami, Florida. There is no allowance for United Parcel Service, Federal Express or Shipment by air service. Full motor freight is allowed on shipments of \$3,500.00 Net or more, within the continental U.S.A. and Canada for any combination of BEECO, Counterline, No Hub Coupling, Trench Drain, Access Door and Trap Seal Primer products. Shipping dates are estimates and time of delivery is not the essence of the sale of the contract. Therefore, under no circumstances will MIFAB have any responsibility on account of any delays in manufacture, transportation, or otherwise. Additional freight services such as construction site delivery, lift gate delivery service, re-consigned freight or notification charges, are not included in full freight allowance terms, and will result in additional freight charges.

QUOTATION TERMS: List Price and discount protected for 30 days from date issued by MIFAB®. Orders received within this period must be released for shipment within 30 days from date of purchase order, otherwise, prices will be those that are in effect at the time of shipment.

PAYMENT TERMS: Terms of payment are Net 30 days from the date of the invoice. All pricing in United States currency unless sold in Canada in which case Canadian dollars is the currency used. The Buyer shall pay all sales, consumers, and / or any other applicable taxes. Past due accounts will be subject to a 2% per month service charge from the date of the invoice. If any proceedings be instructed by or against Buyer under any bankruptcy or insolvency law, or if Buyer shall fail to make timely payment on this or any other order, or if, in MIFAB's judgment, Buyer's financial situation justifies such action, MIFAB® may, at its election, require payment in advance or cancel the order as to any unshipped item and require payment of its reasonable cancellation charges. If Buyer delays completion of manufacture, MIFAB® may elect to require payment according to percentage of completion. Equipment held for Buyer shall be at Buyer's risk and expense. In all cases, regardless of partial payment, title to the Products shall remain with MIFAB® until payment for the Products (including any notes given therefore) has been made in full. Should legal action be necessary to enforce payment of an unpaid invoice, the Buyer will assume full responsibility for any court costs and reasonable attorney fees. All orders subject to credit check and approval prior to shipment. Confirmed irrevocable letter of credit or cash in advance of shipment is required for accounts without an established line of credit. Minimum invoice amount is \$100.00. MIFAB's Accounting Department must be notified of potential pricing errors within 30 days of the invoice date. Any terms and conditions stated on Buyer's orders which are inconsistent with MIFAB's quotation and Terms and Warranties shall be of no effect.

RETURNED GOODS RESTOCKING CHARGE: Standard product may be returned within a one year period only with written permission from MIFAB®. All products in catalog are not considered Standard. Standard product to be determined by MIFAB®. Returned goods are subject to a 25% restocking charge, plus cost of reconditioning, if necessary, to make material saleable. Material must be returned to MIFAB® freight prepaid only after written permission from MIFAB® to accept the returned material. Buyer must provide copy of the original invoice on which the material was charged. The original outgoing freight cost to ship the order will be deducted from the credit. Credit allowance will be in the form of merchandise credit only-not cash credit which must be used within 12 months of the date of issue. The value of a return must total \$100.00 to qualify for credit allowance. Galvanized and acid resistant epoxy coated material will be credited to value of cast iron, and chrome plated at value of nickel bronze. No credit will be allowed for auxiliary tappings, discontinued, or made to order items. Products designated non stock and / or that have been specially made (require a sign off drawing by MIFAB®) are not subject to return or cancellation.

LIMITED WARRANTY: MIFAB® warrants each product against defects in material and workmanship for a period of one year from the date of original shipment. In the event of such defects within the warranty period, MIFAB® will, at its option, replace or recondition the product without charge. This shall constitute the exclusive remedy for breach of warranty, and MIFAB® shall not be responsible for any incidental or consequential damages, including, without limitation, damages or other costs resulting from labor charges, delays, vandalism, negligence, fouling caused by foreign material, damage from adverse water conditions, chemicals, or any other circumstances over which MIFAB® has no control. This warranty shall be invalidated by any abuse, misuse, misu

MIFAB MAKES NO OTHER WARRANTIES EXPRESSED OR IMPLIED AS PROVIDED IN THIS LIMITED WARRANTY.

ILLUSTRATIONS OR TYPICAL INSTALLATIONS: The typical installations for various products in each product section are intended to illustrate the products and their options. Under no circumstances are they to be construed as recommended installation procedures. Consult local codes and project specifications for proper installation instructions.

ALL SALES SUBJECT TO MIFAB'S TERMS AND WARRANTIES.

NOTE: Prices and terms are subject to change without notice and supersede all previous quotations. The right is reserved to change or modify product design or construction without prior notice and without incurring any obligation to make similar changes and modifications to product previously or subsequently sold. Contact MIFAB® for any clarification.

CONTENTS © MIFAB® INC. Copyright 2017





PICTORIAL INDEX

MIFAB's various coupling products are organized into five different categories. Please contact your local MIFAB representative for the discount structure for each category.

REGULAR DUTY SHIELDED NO HUB COUPLINGS - MI-HUB SERIES



MI-HUB (Page 4)

Discount Structure

HEAVY DUTY SHIELDED NO HUB COUPLINGS - MI-XHUB SERIES



MI-XHUB (Page 4)

Discount Structure

Discount Structure

Discount Structure

FLEXIBLE COUPLINGS - MI-FLEX, MI-FLEX-CC, MI-FLEX-CL, MI-FLEX-DTC, MI-FLEX-DISH, MI-EC, C1440-NH, MI-ELB, MI-TEE & R1900-NH SERIES



MI-FLEX (Page 6)

MI-FLEX-DISH (Page 12)



MI-FLEX-CL (Page 7)

MI-EC (Page 13)



MI-FLEX-CC (Page 7)



MI-FLEX-EXP (Page 8)



MI-FLEX-DTC (Page 12)



C1440-NH(Page 13) MI-ELB (Page 14)



TRANSITION COUPLINGS -MI-HUB-TR, MI-HUB-TRC, MI-HUB-TRT, MI-HUB-TRS, MI-HUB-TRP, MI-HUB-TRCC, MI-HUB-TRTW, MI-HUB-ARC, MI-HUB-ARC-CL, MI-TORQUE



MI-HUB-ARC (Page 5)



MI-HUB-ARC-CL(Page 5)



MI-HUB-TRS (Page 8)

MI-EC-HB (Page 15)



MI-HUB-TR (Page 9)



MI-HUB-TRC (Page 9)



MI-HUB-TRT (Page 10)



MI-HUB-TRP (Page 10)



MI-HUB-TRCC (Page 11)



MI-HUB-TRTW (Page 11)



MI-TORQUE (Page 15)

| PIPE MATERIAL | OUTSIDE PIPE DIAMETERS | | | | | | | | | | | |
|-------------------------------|------------------------|-------------|-------------|-------------|-------------|--------------|--------------|--------------|--------------|--------------|---------------|--------------|
| | 3/4" | 1" | 1 1/4" | 1 1/2" | 2" | 3" | 4" | 5" | 6" | 8" | 10" | 12" |
| ABS / PVC Plastic | 1.05" (27) | 1.315" (33) | 1.66" (42) | 1.90" (48) | 2.375" (60) | 3.50" (89) | 4.50" (114) | 5.56" (141) | 6.62" (168) | 8.62" (219) | 10.75" (273) | 12.75" (324) |
| (Schedule 40) | | | | | | | | | | | | |
| Asbestos Cement | - | - | - | - | - | - | 4.81" (122) | 5.90" (150) | 6.92" (176) | 9.02" (229) | 11.12" (282) | 13.22" (336) |
| (Class 1500 - Transite) | | | | | | | | | | | | |
| Cast Iron | - | - | - | 1.90" (48) | 2.35" (60) | 3.35" (85) | 4.38" (111) | 5.30" (135) | 6.30" (160) | 8.38" (213) | 10.56" (268) | 12.50" (318) |
| Clay | - | - | - | - | - | - | 5.37" (136) | 6.65" (169) | 7.68" (195) | 9.90" (251) | 12.43" (316) | 14.46" (367) |
| Concrete | - | - | - | - | - | - | 6.00" (152) | 6.50" (165) | 8.00" (203) | 10.25" (260) | 12.75" (324) | 15.10" (384) |
| Copper | .875" (22) | 1.125" (29) | 1.375" (35) | 1.625" (41) | 2.125" (54) | 3.125" (79) | 4.125" (105) | 5.125" (130) | 6.125" (156) | 8.125" (206) | 10.125" (257) | - |
| Ductile Iron | - | - | - | - | - | - | 4.80" (122) | - | 6.90" (175) | 9.05" (230) | 11.10" (282) | 13.20" (335) |
| Duriron (add encirlced R) | - | - | - | 2.19" (56) | 2.63" (67) | 3.75" (95) | 4.75" (121) | - | 6.69" (170) | - | - | - |
| Extra Heavy Cast Iron | - | - | - | - | 2.38" (60) | 3.50" (89) | 4.50" (114) | 5.50" (140) | 8.62" (219) | 8.62" (219) | 10.75" (273) | 12.75" (324) |
| Stainless Steel | .75" (19) | 1.00" (25) | 1.25" (32) | 1.50" (38) | 2.00" (51) | 3" (76) | 4" (102) | 5" (127) | 6" (152) | 8" (203) | 10" (254) | - |
| Steel | 1.05" (27) | 1.315" (33) | 1.66" (42) | 1.90" (48) | 2.375" (60) | 3.50" (89) | 4.50" (114) | 5.56" (141) | 6.62" (168) | 8.62" (219) | 10.75" (273) | 12.75" (324) |
| Thinwall Plastic PVC (SDR 35) | | | | | | | | | | | | 12.50" (318) |
| - | - | - | - | - | 3.25" (83) | 4.215" (107) | - | 6.27" (159) | 8.40" (213) | 10.50" (267) | | |





MIFAB's shielded transition couplings join similar and dissimilar pipe sizes and pipe materials

Features:

- · Rubber sleeve conforms to ASTM Standard C564
- · Stainless steel meets ASTM Standard A240M
- All transition couplings use 5/16" hex head screws and tighten to 60 inch / lbs. torque.
- · Corrossion resistant Type 300 Series stainless steel
- Couplings meet and exceed the material and performance requirements of ASTM Standard C1460

Material Guide

CI = Cast Iron

K = Copper

LD = Lead

PL = Plastic (Sch. 40)

XH CI = Extra Heavy Cast Iron

ST = Steel

"We use the MI-HUB and MI-XHUB no hub couplings from MIFAB. No problems, great service and the best price point in the industry. MIFAB no hub couplings are a win-win for us."

> - Joe Rooks, Manager, L.A. Plumbing Supply, Duarte, CA

COUPLINGS THAT JOIN CAST IRON PIPE

| 1 1/2" Cast Iron to | | | | |
|---------------------|-----------------|--|--|--|
| Join | Use Coupling | | | |
| 1"Plastic | MI-HUB-TRC-1125 | | | |
| 1"Steel | MI-HUB-TRC-1125 | | | |
| 1 1/4"Coppera | MI-HUB-TRC-1125 | | | |
| 1 1/4"Plastic | MI-HUB-TRC-150 | | | |
| 1 1/4"Steel | MI-HUB-TRC-150 | | | |
| 1 1/2"Copper | MI-HUB-TRC-150 | | | |
| 1 1/2"Plastic | MI-HUB-TR-150 | | | |
| 1 1/2"Steel | MI-HUB-TR-150 | | | |
| 1 1/2"Tubular | MI-HUB-TRT-150 | | | |
| 2"Plastic | MI-HUB-TR-215 | | | |
| 2"Steel | MI-HUB-TR-215 | | | |

| 2 ' | Gast Iron to |
|------------|-----------------|
| Join | Use Coupling |
| 1" Plastic | MI-HUB-TRC-2125 |

| 1"Steel | MI-HUB-TRC-2125 |
|---------------|-----------------|
| 1 1/4"Copper | MI-HUB-TRC-2125 |
| 1 1/4"Plastic | MI-HUB-TRC-215 |
| 1 1/4"Steel | MI-HUB-TRC-215 |
| 1 1/2"Copper | MI-HUB-TRC-215 |
| 1 1/2"Plastic | MI-HUB-TR-215 |
| 1 1/2"Steel | MI-HUB-TR-215 |
| 1 1/2"Tubular | MI-HUB-TRT-215 |
| 2"Copper | MI-HUB-TRC-220 |
| 2"Plastic | MI-HUB-TR-200 |
| 2"Steel | MI-HUB-TR-200 |
| 3"Cast Iron | MI-HUB-32 |
| 4"Cast Iron | MI-HUB-42 |

| 3" Cast Iron to | | | | |
|-----------------|-----------|----------------|--|--|
| Join | | . Use Coupling | | |
| 2" | Copper | MI-HUB-TRC-320 | | |
| 2" | Cast Iron | MI-HUB-32 | | |
| 2" | Plastic | MI-HUB-32 | | |
| 2" | Steel | MI-HUB-32 | | |

| 3" | Copper | MI-HUB-TRC-330 |
|----|-----------------------|----------------|
| 3" | Plastic | MI-HUB-TR-330 |
| 3" | Steel | MI-HUB-TR-330 |
| 3" | Extra Heavy Cast Iron | MI-HUB-TR-330 |
| 4" | Cast Iron | MI-HUB-43 |

| 4" Cast Iron to | | | | |
|-------------------------|----------------|--|--|--|
| Join | Use Coupling | | | |
| 2"Cast Iron | MI-HUB-42 | | | |
| 2"Plastic | MI-HUB-42 | | | |
| 2"Steel | MI-HUB-42 | | | |
| 3"Copper | MI-HUB-TRC-430 | | | |
| 3"Cast Iron | MI-HUB-43 | | | |
| 3"Plastic | MI-HUB-TR-430 | | | |
| 3"Steel | MI-HUB-TR-430 | | | |
| 3"Extra Heavy Cast Iron | MI-HUB-TR-430 | | | |
| 4"Copper | MI-HUB-TRC-440 | | | |
| 4"Plastic | MI-HUB-TR-440 | | | |
| 4"Steel | MI-HUB-TR-440 | | | |
| 4"Extra Heavy Cast Iron | MI-HUB-TR-440 | | | |

COUPLINGS THAT JOIN COPPER PIPE

| 1 1/4" Copper to | | | | | |
|------------------|------------------|--|--|--|--|
| Join | Use Coupling | | | | |
| 1 1/4"Plastic | MI-HUB-TRCC-1125 | | | | |
| 1 1/2"Copper | MI-HUB-TRCC-1125 | | | | |
| 1 1/2"Cast Iron | MI-HUB-TRC-1125 | | | | |
| 1 1/2"Plastic | MI-HUB-TRC-1125 | | | | |
| 1 1/2"Steel | MI-HUB-TRC-1125 | | | | |
| 2"Cast Iron | MI-HUB-TRC-2125 | | | | |
| 2"Plastic | MI-HUB-TRC-2125 | | | | |
| 2"Steel | MI-HUB-TRC-2125 | | | | |

| 1 1/2" Copper to | | | | |
|------------------|------------------|--|--|--|
| Join | Use Coupling | | | |
| 1"Plastic | MI-HUB-TRCC-1125 | | | |
| 1"Steel | MI-HUB-TRCC-1125 | | | |

| 1 1/4" | Copper | .MI-HUB-TRCC-1125 |
|--------|-----------|-------------------|
| 1 1/4" | Plastic | .MI-HUB-TRCC-150 |
| 1 1/4" | Steel | .MI-HUB-TRCC-150 |
| 1 1/2" | Copper | .MI-HUB-TRCC-150 |
| 1 1/2" | Cast Iron | .MI-HUB-TRC-150 |
| 1 1/2" | Plastic | .MI-HUB-TRC-150 |
| 1 1/2" | Steel | .MI-HUB-TRC-150 |
| 2" | Copper | .MI-HUB-TRCC-215 |
| 2" | Cast Iron | .MI-HUB-TRC-215 |
| 2" | Plastic | .MI-HUB-TRC-215 |
| 2" | Steel | .MI-HUB-TRC-215 |
| | | |

| 2" Copper to | | | | |
|-----------------|--|--|--|--|
| Use Coupling | | | | |
| MI-HUB-TRCC-215 | | | | |
| MI-HUB-TRCC-215 | | | | |
| MI-HUB-TRCC-200 | | | | |
| MI-HUB-TRC-220 | | | | |
| MI-HUB-TRC-220 | | | | |
| | | | | |

| 2" | .Steel | MI-HUB-TRC-220 |
|----|-----------|----------------|
| 3" | Cast Iron | MI-HUB-TRC-320 |

| 3" Copper to | | |
|--------------|-----------------------|-----------------|
| Join | | Use Coupling |
| 3" | Copper | MI-HUB-TRCC-300 |
| 3" | Cast Iron | MI-HUB-TRC-330 |
| 3" | Plastic | MI-HUB-TRS-330 |
| 3" | Steel | MI-HUB-TRS-330 |
| 3" | Extra Heavy Cast Iron | MI-HUB-TRS-330 |
| 4" | Cast Iron | MI-HUB-TRC-430 |

| 4" Copper to | | |
|--------------|---------------------|----------------|
| Join | | . Use Coupling |
| 4"Ca | st Iron | MI-HUB-TRC-440 |
| 4"Pla | stic | MI-HUB-TRS-440 |
| 4"Ste | el | MI-HUB-TRS-440 |
| 4"Ext | tra Heavy Cast Iron | MI-HUB-TRS-440 |

COUPLINGS THAT JOIN EXTRA HEAVY CAST IRON PIPE

| 3" Extra Heavy Cast Iron to | | |
|-----------------------------|----------------|--|
| Join | Use Coupling | |
| 3"Copper | MI-HUB-TRS-330 | |
| 3"Cast Iron | MI-HUB-TR-330 | |
| 3"Plastic | MI-HUB-TRP-330 | |
| 3"Steel | MI-HUB-TRP-330 | |
| 3"Extra Heavy Cast Iron | MI-HUB-TRP-330 | |
| 4"Cast Iron | MI-HUB-TR-430 | |
| 4"Plastic | MI-HUB-TRP-430 | |
| 4"Steel | MI-HUB-TRP-430 | |
| 4"Extra Heavy Cast Iron | MI-HUB-TRP-430 | |

| 4" Extra Heavy Cast Iron to | | |
|-----------------------------|-----------------|--|
| Join | Use Coupling | |
| 3"Plastic | MI-HUB-TRP-430 | |
| 3"Steel | MI-HUB-TRP-430 | |
| 3"Extra Heavy Cast Iron | MI-HUB-TRP-430 | |
| 4"Copper | MI-HUB-TRS-440 | |
| 4"Cast Iron | MI-HUB-TR-440 | |
| 4"Plastic | MI-HUB-TRP-440 | |
| 4"Steel | MI-HUB-TRP-440 | |
| 4"Extra Heavy Cast Iron | MI-HUB-TRP-440 | |
| 4"Thinwall Plastic | MI-HUB-TRTW-440 | |

| 5" Extra Heavy Cast Iron to | |
|-----------------------------|---------------|
| Join | Use Coupling |
| 5"Cast Iron | MI-HUB-TR-550 |

| 6" Extra Heavy Cast Iron to | | |
|-----------------------------|----------------|--|
| Join | Use Coupling | |
| 6"Cast Iron | MI-HUB-TR-660 | |
| 6"Plastic | MI-HUB-TRP-660 | |
| 6"Steel | MI-HUB-TRP-660 | |
| 6" Extra Heavy Cast Iron | MI-HUB-TRP-660 | |
| 8"Cast Iron | MI-HUB-TR-880 | |
| 8" Extra Heavy Cast Iron to | | |
| Join | Use Coupling | |
| 8"Cast Iron | MI-HUB-TR-880 | |





COUPLINGS THAT JOIN SCHEDULE 40 PLASTIC PIPE (ABS + PVC)

| 1" Plastic to | | |
|-----------------|------------------|--|
| 1 1/4"Plastic | MI-HUB-TRCC-1125 | |
| 1 1/4"Steel | MI-HUB-TRCC-1125 | |
| 1 1/2"Copper | MI-HUB-TRCC-1125 | |
| 1 1/2"Cast Iron | MI-HUB-TRC-1125 | |
| 1 1/2"Plastic | MI-HUB-TRC-1125 | |
| 1 1/2"Steel | MI-HUB-TRC-1125 | |
| 2"Plastic | MI-HUB-TRC-2125 | |
| 2"Steel | MI-HUB-TRC-2125 | |
| 2"Cast Iron | MI-HUB-TRC-2125 | |

| 1 1/4" Plastic to | | |
|-------------------|------------------|--|
| 1"Plastic | MI-HUB-TRCC-1125 | |
| 1"Steel | MI-HUB-TRCC-1125 | |
| 1"Copper (IPS) | MI-HUB-TRCC-1125 | |
| 1 1/4"Copper | MI-HUB-TRCC-1125 | |
| 1 1/4"Plastic | MI-HUB-TRCC-150 | |
| 1 1/4"Steel | MI-HUB-TRCC-150 | |
| 1 1/2"Copper | MI-HUB-TRCC-150 | |
| 1 1/2"Cast Iron | MI-HUB-TRC-150 | |
| 1 1/2"Plastic | MI-HUB-TRC-150 | |
| 1 1/2"Steel | MI-HUB-TRC-150 | |

| 1 1/2" Plastic to | | |
|-------------------|-----------------|--|
| 1"Plastic | MI-HUB-TRC-1125 | |
| 1"Steel | MI-HUB-TRC-1125 | |
| 1 1/4"Copper | MI-HUB-TRC-1125 | |
| 1 1/4"Plastic | MI-HUB-TRC-150 | |
| 1 1/4"Steel | MI-HUB-TRC-150 | |
| 1 1/2"Copper | MI-HUB-TRC-150 | |
| 1 1/2"Cast Iron | MI-HUB-TR-150 | |
| 1 1/2"Plastic | MI-HUB-TR-150 | |
| 1 1/2"Steel | MI-HUB-TR-150 | |
| 1 1/2"Tubular | MI-HUB-TRT-150 | |
| 2"Cast Iron | MI-HUB-TR-215 | |
| 2"Plastic | MI-HUB-TR-215 | |
| 2"Steel | MI-HUB-TR-215 | |

COUPLINGS THAT JOIN STEEL PIPE

| 1" Steel to | | |
|-----------------|------------------|--|
| 1 1/4"Plastic | MI-HUB-TRCC-1125 | |
| 1 1/4"Steel | MI-HUB-TRCC-1125 | |
| 1 1/2"Copper | MI-HUB-TRCC-1125 | |
| 1 1/2"Cast Iron | MI-HUB-TRC-1125 | |
| 1 1/2"Plastic | MI-HUB-TRC-1125 | |
| 1 1/2"Steel | MI-HUB-TRC-1125 | |
| 2"Cast Iron | MI-HUB-TRC-2125 | |
| 2"Plastic | MI-HUB-TRC-2125 | |
| 2"Steel | MI-HUB-TRC-2125 | |
| | | |

| 1 1/4" Steel to | | |
|-----------------|------------------|--|
| 1 1/4 318 | ei to | |
| 1"Plastic | MI-HUB-TRCC-1125 | |
| 1"Steel | MI-HUB-TRCC-1125 | |
| 1"Copper (IPS) | MI-HUB-TRCC-1125 | |
| 1 1/4"Copper | MI-HUB-TRCC-1125 | |
| 1 1/4"Plastic | MI-HUB-TRCC-150 | |
| 1 1/4"Steel | MI-HUB-TRCC-150 | |
| 1 1/2"Copper | MI-HUB-TRCC-150 | |
| 1 1/2"Cast Iron | MI-HUB-TRC-150 | |
| 1 1/2"Plastic | MI-HUB-TRC-150 | |
| 1 1/2"Steel | MI-HUB-TRC-150 | |
| 2"Copper | MI-HUB-TRCC-215 | |
| 2"Cast Iron | MI-HUB-TRC-215 | |
| 2"Plastic | MI-HUB-TRC-215 | |
| 2"Steel | MI-HUB-TRC-215 | |
| | | |
| 1 1/2" Steel to | | |

...Plastic.

| 2" Plastic to | | |
|-----------------|-----------------|--|
| 1"Plastic | MI-HUB-TRC-2125 | |
| 1"Steel | MI-HUB-TRC-2125 | |
| 1"Copper (IPS) | MI-HUB-TRC-2125 | |
| 1 1/4"Copper | MI-HUB-TRC-2125 | |
| 1 1/4"Plastic | MI-HUB-TRC-215 | |
| 1 1/4"Steel | MI-HUB-TRC-215 | |
| 1 1/2"Copper | MI-HUB-TRC-215 | |
| 1 1/2"Cast Iron | MI-HUB-TR-215 | |
| 1 1/2"Plastic | MI-HUB-TR-215 | |
| 1 1/2"Steel | MI-HUB-TR-215 | |
| 1 1/2"Tubular | MI-HUB-TRT-215 | |
| 2"Copper | MI-HUB-TRC-220 | |
| 2"Cast Iron | MI-HUB-TR-200 | |
| 2"Plastic | MI-HUB-TR-200 | |
| 2"Steel | MI-HUB-TR-200 | |
| 3"Cast Iron | MI-HUB-32 | |
| 4"Cast Iron | MI-HUB-42 | |

| 3" Plastic | : to |
|-------------------------|----------------|
| 3"Copper | MI-HUB-TRS-330 |
| 3"Cast Iron | MI-HUB-TR-330 |
| 3"Plastic | MI-HUB-TRP-330 |
| 3"Steel | MI-HUB-TRP-330 |
| 3"Extra Heavy Cast Iron | MI-HUB-TRP-330 |
| 4"Cast Iron | MI-HUB-TR-430 |
| 4"Plastic | MI-HUB-TRP-430 |
| 4"Steel | MI-HUB-TRP-430 |
| 4"Extra Heavy Cast Iron | MI-HUB-TRP-430 |

| 4" Plastic to | | |
|---------------|-----------------------|-----------------|
| 3" | Plastic | MI-HUB-TRP-430 |
| 3" | Steel | MI-HUB-TRP-430 |
| 3" | Extra Heavy Cast Iron | MI-HUB-TRP-430 |
| 4" | Copper | MI-HUB-TRS-440 |
| 4" | Cast Iron | MI-HUB-TR-440 |
| 4" | Plastic | MI-HUB-TRP-440 |
| 4" | Steel | MI-HUB-TRP-440 |
| 4" | Extra Heavy Cast Iron | MI-HUB-TRP-440 |
| 4" | Thinwall Plastic | MI-HUB-TRTW-440 |

| 1' | 'Steel | MI-HUB-TRC-1125 |
|----|-------------|-----------------|
| 1 | 1/4"Copper | MI-HUB-TRC-1125 |
| 1 | 1/4"Plastic | MI-HUB-TRC-150 |
| 1 | 1/4"Steel | MI-HUB-TRCC-150 |
| 1 | 1/2"Copper | MI-HUB-TRC-150 |
| | | |

| 1 1/2" Steel to | |
|-----------------|-----------------|
| 1 1/2"Cast Iron | MI-HUB-TR-150 |
| 1 1/2"Plastic | MI-HUB-TR-150 |
| 1 1/2"Steel | MI-HUB-TR-150 |
| 1 1/2"Tubular | MI-HUB-TRCC-150 |
| 2"Cast Iron | MI-HUB-TR-215 |
| 2"Plastic | MI-HUB-TR-215 |
| 2"Steel | MI-HUB-TR-215 |
| | |

| | 2" Stee | el to |
|--------|--------------|----------------|
| 1" | Plastic | MI-HUB-TRC-212 |
| 1" | Steel | MI-HUB-TRC-212 |
| 1" | Copper (IPS) | MI-HUB-TRC-212 |
| 1 1/4" | Copper | MI-HUB-TRC-212 |
| 1 1/4" | Plastic | MI-HUB-TRC-215 |
| 1 1/4" | Steel | MI-HUB-TRC-215 |
| 1 1/2" | Copper | MI-HUB-TRC-215 |
| 1 1/2" | Cast Iron | MI-HUB-TR-215 |
| 1 1/2" | Plastic | MI-HUB-TR-215 |
| 1 1/2" | Steel | MI-HUB-TR-215 |
| 1 1/2" | Tubular | MI-HUB-TRT-215 |
| 2" | Copper | MI-HUB-TRC-220 |
| 2" | Cast Iron | MI-HUB-TR-200 |
| 2" | Plastic | MI-HUB-TR-200 |
| 2" | Steel | MI-HUB-TR-200 |
| 3" | Cast Iron | MI-HUB-32 |
| 4" | Cast Iron | MI-HUB-42 |

| 5" Plastic to | | |
|-------------------------|----------------|--|
| 5"Cast Iron | MI-HUB-TR-550 | |
| 6" Plastic to | | |
| 6"Cast Iron | MI-HUB-TR-660 | |
| 6"Plastic | MI-HUB-TRP-660 | |
| 6"Steel | MI-HUB-TRP-660 | |
| 6"Extra Heavy Cast Iron | MI-HUB-TRP-660 | |
| | | |
| 8" Plastic to | | |
| 8"Cast Iron | MI-HUB-TR-880 | |

COUPLINGS THAT JOIN THINWALL PLASTIC PIPE (sewer and drain)

| 4" Thinwall Plastic to | | |
|------------------------|-----------------------|-----------------|
| Join | | . Use Coupling |
| 4" | Plastic (Sch. 40) | MI-HUB-TRTW-440 |
| 4" | Steel | MI-HUB-TRTW-440 |
| 4" | Extra Heavy Cast Iron | MI-HUB-TRTW-440 |

COUPLINGS THAT JOIN TUBULAR PIPE

| 1 1/2" Tubular to | |
|-------------------|----------------|
| Join | Use Coupling |
| 1 1/2"Cast Iron | MI-HUB-TRT-150 |
| 1 1/2"Plastic | MI-HUB-TRT-150 |
| 1 1/2"Steel | MI-HUB-TRT-150 |
| 1 1/2"Tubular | MI-HUB-TRT-155 |
| 2"Cast Iron | MI-HUB-TRT-215 |
| 2"Plastic | MI-HUB-TRT-215 |
| 2"Steel | MI-HUB-TRT-215 |

| 3 Steel to | | |
|--------------------------|----------------|--|
| 3"Copper | MI-HUB-TRS-330 | |
| 3"Cast Iron | MI-HUB-TR-330 | |
| 3"Plastic | MI-HUB-TRP-330 | |
| 3"Steel | MI-HUB-TRP-330 | |
| 3"Extra Heavy Cast Iron. | MI-HUB-TRP-330 | |
| 4"Cast Iron | MI-HUB-TR-430 | |
| 4"Plastic | MI-HUB-TRP-430 | |
| 4"Steel | MI-HUB-TRP-430 | |
| 4"Extra Heavy Cast Iron. | MI-HUB-TRP-430 | |
| | | |
| A" Stool to | | |

| 4" Steel to | | |
|-------------|-----------------------|------------------|
| 3" | .Plastic | .MI-HUB-TRP-430 |
| 3" | .Steel | .MI-HUB-TRP-430 |
| 3" | Extra Heavy Cast Iron | .MI-HUB-TRP-430 |
| 4" | Copper | .MI-HUB-TRS-440 |
| 4" | Cast Iron | .MI-HUB-TR-440 |
| 4" | Plastic | .MI-HUB-TRP-440 |
| 4" | Steel | .MI-HUB-TRP-440 |
| 4" | Extra Heavy Cast Iron | .MI-HUB-TRP-440 |
| 4" | Thinwall Plastic | .MI-HUB-TRTW-440 |

| | J Steel to |
|---------------|-------------------------|
| 5"Cast Iron | MI-HUB-TR-550 |
| | 6" Steel to |
| 6"Cast Iron | MI-HUB-TR-660 |
| 6"Plastic | MI-HUB-TRP-660 |
| 6"Steel | MI-HUB-TRP-660 |
| 6"Extra Heavy | Cast IronMI-HUB-TRP-660 |
| | 8" Steel to |
| | |

CALIFORNIA PROPOSITION 65 WARNING. This product contains chemicals known to the State of California to cause cancer and birth defects or other reproductive harm.

...MI-HUB-TRC-1125





MI-HUB

REGULAR NO HUB COUPLINGS



Tested and certified to ASTM Standard #C1277-2018 and ASTM Standard #C564. All models are listed with IAPMO and NSF certified to CISPI 310. 5/16" driver required to tighten bolts. Gaskets are made from neoprene.

NOTE: Tighten bolts to 60 inch lbs. min./max torque. Tested to maintain 4.3 p.s.i. maximum line pressure. (10' head pressure.) Tested by I.A.P.M.O. to comply to the CISPI310-2010 and CSA B602-2016 File # 247608) Standards. Tested and certified by Intertek Testing Services to CAN/ ULC S102.2-07, "Smoke Test." Stainless Steel Shield and Clamps are made from Type 301 S.S. Bolts are Type 305 Stainless Steel, 5/16" hex head. NSF Certified to the CISPI 310 Standard.









"The MIFAB MI-XHUB heavy duty no hub couplings are great and easy to order and they never have had a failure in the field." — CD West, Aurora Winnelson, Aurora, CO

| MODEL NUMBER | PIPE SIZE | C HEIGHT | CARTON QUANTITY | PALLET QUANTITY | LIST PRICE, Each Piece |
|--------------|-------------|-------------|-----------------|-----------------|------------------------|
| MI-HUB-150 | 1-1/2" | 2.125" (54) | 100 | 7,200 | \$19.35 |
| MI-HUB-2 | 2" | 2.125" (54) | 100 | 6,300 | \$19.35 |
| MI-HUB-2150 | 2" x 1-1/2" | 2.125" (54) | 100 | 6,300 | \$22.50 |
| MI-HUB-3 | 3" | 2.125" (54) | 100 | 3,200 | \$23.10 |
| MI-HUB-32 | 3" x 2" | 2.125" (54) | 100 | 2,400 | \$35.10 |
| MI-HUB-4 | 4" | 2.125" (54) | 100 | 2,400 | \$27.30 |
| MI-HUB-42 | 4" x 2" | 2.125" (54) | 64 | 1,536 | \$49.70 |
| MI-HUB-43 | 4" x 3" | 2.125" (54) | 64 | 1,536 | \$41.70 |
| MI-HUB-5 | 5" | 3" (76) | 20 | 960 | \$66.40 |
| MI-HUB-6 | 6" | 3" (76) | 25 | 875 | \$69.10 |
| MI-HUB-8 | 8" | 4" (102) | 15 | 360 | \$130.60 |
| MI-HUB-10 | 10" | 4" (102) | 12 | 288 | \$172.40 |
| MI-HUB-12 | 12" | 5.43" (138) | 8 | 96 | \$187.80 |
| MI-HUB-15 | 15" | 5.43" (138) | 4 | 48 | \$262.90 |

MI-XHUB

HEAVY DUTY NO HUB COUPLINGS



Tested and certified to ASTM Standard #C1540-2015 and ASTM Standard #C564. All models are listed with IAPMO (U.P.C.). 3/8" driver required to tighten bolts. Gaskets are made from neoprene. NOTE: Tighten bolts to 80 inch lbs. minimum torque to 100 inch lbs. maximum torque. Tested to maintain 15 p.s.i. maximum line pressure. (10' head pressure.) Tested by I.A.P.M.O. to comply to the FM1680-1989 (except for markings) and CSA B602-2016 Standards (up to 10"). Per OSHPD Code Application Notice 5-311.9 revised 6/29/2011, signed by Paul Coleman, Section 1 (a) states that: "the use of couplings that have been tested to conform to the performance requirements of FM Approvals, Approval Standard 1680, Class I, by FM Approvals or by a nationally recognized independent testing agency." are acceptable. The MI-XHUB are also tested and certified by Intertek Testing Services to CAN / ULC S102.2-10 "Smoke Test" Stainless Steel Shield and Clamps are made from Type 304 S.S. Bolts are Type 305 Stainless Steel, 3/8" hex head.





| MODEL NUMBER | PIPE SIZE | C HEIGHT | CARTON QUANTITY | PALLET QUANTITY | LIST PRICE, Each Piece |
|--------------|-----------|-------------|-----------------|-----------------|------------------------|
| MI-XHUB-150 | 1-1/2" | 3" (76) | 60 | 2,280 | \$18.90 |
| MI-XHUB-2 | 2" | 3" (76) | 72 | 1,728 | \$20.20 |
| MI-XHUB-3 | 3" | 3" (76) | 24 | 960 | \$23.30 |
| MI-XHUB-32 | 3" x 2" | 3" (76) | 24 960 | | \$31.00 |
| MI-XHUB-4 | 4" | 3" (76) | 24 | 576 | \$27.10 |
| MI-XHUB-42 | 4" x 2" | 3" (76) | 24 | 576 | \$43.00 |
| MI-XHUB-43 | 4" x 3" | 3" (76) | 24 | 576 | \$36.80 |
| MI-XHUB-5 | 5" | 4" (102) | 27 | 324 | \$55.70 |
| MI-XHUB-6 | 6" | 4" (102) | 27 | 324 | \$66.00 |
| MI-XHUB-8 | 8" | 4" (102) | 15 | 180 | \$130.50 |
| MI-XHUB-10 | 10" | 4" (102) | 9 | 108 | \$167.90 |
| MI-XHUB-12 | 12" | 5.43" (138) | 5 | 60 | \$214.30 |
| MI-XHUB-15 | 15" | 5.43" (138) | 4 | 32 | \$273.80 |

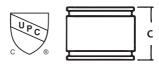
| | CROSS REFERENCE | | | | | | | | | | | |
|---------|-----------------|-------------|--------|--------|-------|---------|-----------|--|--|--|--|--|
| MIFAB | Anaco | Clamp-All | Fernco | Husky | Ideal | Mission | Tyler | | | | | |
| MI-HUB | NH | - | NH | - | M8G | С | NH | | | | | |
| MI-XHUB | - | Hi-Torq 125 | HD | SD4000 | H8G | HW | Wide Body | | | | | |





MI-HUB-ARC

SHIELDED REPAIR COUPLINGS - CI, PL OR ST TO CI, PL OR ST



MIFAB's MI-HUB-ARC Series of shielded repair couplings are engineered for resistance to heavy earth loads and shear forces and also provide improved pipe alignment. For Cast Iron, Plastic or Steel pipe to Cast Iron, Plastic or Steel pipe.

Note: Tighten bolts to 60 inch lbs. min. / max torque. Tested to maintain 4.3 p.s.i. maximum line pressure (10° head pressure)

Tested and Certified to ASTM Standard 1173-2010. All models are listed with I.A.P.M.O. (U.P.C.) 5/16" driver required to tighten bolts. All models are listed to the National Plumbing Code of Canada and relevant Canadian Standard(s) and bear the cUPC mark of conformity®. All models are manufactured in compliance with ASTM 1173-2010 and CSA B602-2016. Non constant temperature rating is 140 F. Stainless Steel Clamps and 5/16" hex head bolts are made from Type 300 Stainless Steel.



| MODEL NUMBER | PIPE SIZE | A WIDTH | B WIDTH | C HEIGHT | CARTON QUANTITY | PALLET QUANTITY | LIST PRICE, Each Piece |
|-----------------|--------------------------------------------------------------------------------|-----------------|-----------------|----------------|-----------------|--------------------|---------------------------|
| MI-HUB-ARC-33 | 3" Cast Iron, Plastic or Steel Pipe to 3" Cast iron, Plastic or Steel Pipe. | 3.38" (86) | 3.38" (86) | 4.02" (102) | 24 | 768 | \$23.40 |
| MI-HUB-ARC-43 | 4" Cast Iron, Plastic or Steel Pipe to 3" Cast Iron, Plastic or Steel pipe. | 4.58" (116) | 3.38" (86) | 4.02" (102) | 24 | 768 | \$42.40 |
| MI-HUB-ARC-44 | 4" Cast Iron, Plastic or Steel Pipe to 4" Cast Iron, Plastic or Steel pipe. | 4.58" (116) | 4.58" (116) | 4.02" (102) | 24 | 768 | \$29.80 |
| MI-HUB-ARC-55 | 5" Cast Iron, Plastic or Steel Pipe to 5" Cast Iron, Plastic or Steel pipe. | 5.52" (140) | 5.52" (140) | 3.97" (101) | 18 | 450 | \$42.45 |
| MI-HUB-ARC-66 | 6" Cast Iron, Plastic or Steel Pipe to 6" Cast Iron, Plastic or Steel pipe. | 6.60" (168) | 6.60" (168) | 5.74" (146) | 10 | 300 | \$56.75 |
| MI-HUB-ARC-64 | 6" Cast Iron, Plastic or Steel Pipe to 4" Cast Iron, Plastic or Steel Pipe | 6.60" (168) | 4.50" (114) | 5.74" (146) | 10 | 300 | \$73.40 |
| MI-HUB-ARC-88 | 8" Cast Iron, Plastic or Steel Pipe to 8" Cast Iron, Plastic or Steel Pipe | 8.64" (219) | 8.64" (219) | 6.04" (153) | 10 | 300 | \$84.25 |
| MI-HUB-ARC-1010 | 10" Cast Iron, Plastic or Steel Pipe to 10" Cast Iron, Plastic or Steel Pipe | 10.63" (270) | 10.63" (270) | 5.89" (150) | 10 | 300 | \$109.50 |
| MI-HUB-ARC-1212 | 12" Cast Iron, Plastic or Steel Pipe to 12" Cast Iron, Plastic or Steel Pipe | 12.52" (318) | 12.52" (318) | 6.32" (161) | 10 | 300 | \$134.10 |

CROSS REFERENCE

| MIFAB | ANACO | FERNCO | HUSKY | MISSION | PASCO |
|-----------------|-------|-------------|-------|---------------|-----------|
| MI-HUB-ARC-33 | - | 1056-33RC | - | MR56 33 ARC | 5633PRC |
| MI-HUB-ARC-43 | - | 1056-44RC | - | MR56 43 ARC | 5643PRC |
| MI-HUB-ARC-44 | - | 1056-43RC | - | MR56 44 ARC | 5644PRC |
| MI-HUB-ARC-55 | - | 1056-55RC | - | MR56 55 ARC | 5655PRC |
| MI-HUB-ARC-64 | - | 1056-64RC | - | MR56 64 ARC | 5664PRC |
| MI-HUB-ARC-66 | - | 1056-66RC | - | MR56 66 ARC | 5666PRC |
| MI-HUB-ARC-88 | - | 1056-88RC | - | MR56 88 ARC | 5688PRC |
| MI-HUB-ARC-1010 | - | 1056-1010RC | - | MR56 1010 ARC | 561010PRC |
| MI-HUB-ARC-1212 | - | 1056-1212RC | - | MR56 1212 ARC | 561212PRC |

MI-HUB-ARC-CL SHIELDED REPAIR COUPLINGS - CL to CI / PL / LD / ST





MIFAB's MI-HUB-ARC-CL Series of shielded repair couplings are used to connect clay to cast iron, plastic, lead or steel pipe.

Note: Tighten bolts to 60 inch lbs. min. / max torque. Tested to maintain 4.3 p.s.i. maximum line pressure (10' head pressure)

Tested and Certified to ASTM Standard 1460-2012. All models are listed with I.A.P.M.O. (U.P.C.) 5/16" driver required to tighten bolts. All models are listed to the National Plumbing Code of Canada and relevant Canadian Standard(s) and bear the cUPC mark of conformity®. All models are manufactured in compliance with ASTM 1460-2010 and CSA B602-2016. Non constant temperature rating is 140 F. Stainless Steel Clamps and 5/16" hex head bolts are made from Type 300 Stainless Steel.



| MODEL NUMBER | PIPE SIZE | A | В | C | CARTON | PALLET | LIST PRICE, |
|-------------------|---------------------------------|-------------|-------------|-------------|----------|----------|-------------|
| WIODEL NOWIBER | PIPE SIZE | WIDTH | WIDTH | HEIGHT | QUANTITY | QUANTITY | Each Piece |
| MI-HUB-ARC-CL-400 | 4" Clay TO 4" CI / PL / LD / ST | 5.36" (136) | 4.51" (114) | 4.07" (103) | 24 | 768 | \$43.65 |
| MI-HUB-ARC-CL-500 | 5" Clay TO 5" CI / PL / LD / ST | 6.60" (167) | 5.50" (140) | 5.74" (146) | 18 | 450 | \$70.00 |
| MI-HUB-ARC-CL-600 | 6" Clay TO 6" CI / PL / LD / ST | 7.50" (191) | 6.56" (167) | 5.89" (150) | 10 | 300 | \$74.00 |
| MI-HUB-ARC-CL-640 | 6" Clay TO 4" CI / PL / LD / ST | 7.50" (191) | 4.50" (114) | 6.02" (153) | 10 | 300 | \$108.75 |
| MI-HUB-ARC-CL-860 | 8" Clay TO 6" CI / PL / LD / ST | 9.65" (245) | 6.63" (168) | 6" (152) | 10 | 300 | \$75.00 |
| MI-HUB-ARC-CL-880 | 8" Clay TO 8" CI / PL / LD / ST | 9.76" (248) | 8.57" (218) | 5.96" (151) | 10 | 300 | \$84.25 |

| | SHIELDED NO HUB REPAIR COUPLINGS | | | | | | | | | | | |
|-------------------|----------------------------------|-----------|-------|-------------|-------|--|--|--|--|--|--|--|
| MIFAB | ANACO | FERNCO | HUSKY | MISSION | PASCO | | | | | | | |
| MI-HUB-ARC-CL-400 | - | 1002-44RC | - | MR02 44 ARC | 56244 | | | | | | | |
| MI-HUB-ARC-CL-500 | - | 1002-55RC | - | MR02 55 ARC | - | | | | | | | |
| MI-HUB-ARC-CL-600 | - | 1002-66RC | - | MR02 66 ARC | 56266 | | | | | | | |
| MI-HUB-ARC-CL-640 | - | 1002-64RC | - | MR02 64 ARC | 56264 | | | | | | | |
| MI-HUB-ARC-CL-860 | - | 1002-86RC | - | MR02 86 ARC | - | | | | | | | |
| MI-HUB-ARC-CL-880 | _ | 1002-88RC | - | MR02 88 ARC | 56288 | | | | | | | |





MI-FLEX FLEXIBLE COUPLINGS CI, PL, ST or LD to CI, PL, ST, or LD

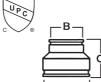


MIFAB's MI-FLEX Series of flexible rubber couplings are used to connect cast iron, plastic, steel or lead pipe to cast iron, plastic, steel or lead pipe.

Note: Tighten bolts to 60 inch lbs. min. / max torque. Tested to maintain 4.3 p.s.i. maximum line pressure (10' head pressure) Tested and Certified to ASTM Standard 1173-2010. All models are listed with I.A.P.M.O. (U.P.C.) 5/16" driver required to tighten bolts.

All models are listed to the National Plumbing Code of Canada and relevant Canadian Standard(s) and bear the cUPC mark of conformity®. All models are manufactured in compliance with ASTM 1173-2010 and CSA B602-2016. Non constant temperature rating is 140 F. Stainless Steel Clamps and 5/16" hex head bolts are made from Type 300 Stainless Steel.





| MODEL | PIPE SIZE | | 4 | E | 3 | С | CARTON | PALLET | LIST PRICE, |
|---------------|---------------------------------------------------------------------------------------|-----------------|-----------------|-----------------|-----------------|-------------|----------|----------|-------------|
| NUMBER | PIPE SIZE | MIN | MAX | MIN | MAX | HEIGHT | QUANTITY | QUANTITY | Each Piece |
| MI-FLEX-125 | 1 1/2" Tubing / Copper or 1 1/4" PL / ST / LD x 1 1/4" PL / ST / LD Flex coupling | 1.42" (36) | 1.69" (43) | 1.42" (36) | 1.69" (43) | 3.50" (89) | 100 | 4,500 | \$9.40 |
| MI-FLEX-15125 | 1 1/2" CI / PL / ST / LD x 1 1/2" Tubing, Copper or 1 1/4" PL / ST / LD Flex coupling | 1.73" (44) | 1.97" (50) | 1.34" (34) | 1.69" (43) | 3.50" (89) | 100 | 4,500 | \$10.40 |
| MI-FLEX-150 | 1 1/2" CI / PL / ST / LD x 1 1/2" CI / PL / ST / LD Flex coupling | 1.73" (44) | 2" (52) | 1.73" (44) | 2" (52) | 3.50" (89) | 100 | 4,500 | \$10.05 |
| MI-FLEX-200 | 2" CI / PL / ST / LD x 2" CI / PL / ST / LD Flex coupling | 2.20" (56) | 2.50" (64) | 2.20" (56) | 2.50" (64) | 3.50" (89) | 100 | 2,200 | \$10.80 |
| MI-FLEX-215 | 2" CI / PL / ST / LD x 1 1/2" CI / PL / ST / LD Flex coupling | 2.13" (54) | 2.50" (64) | 1.70" (43) | 1.97" (50) | 3.50" (89) | 100 | 3,200 | \$11.40 |
| MI-FLEX-300 | 3" CI / PL / ST / LD x 3" CI / PL / ST / LD Flex coupling | 2.60" (66) | 3.18" (81) | 2.60" (66) | 3.18" (81) | 2.75" (70) | 80 | 1,920 | \$14.60 |
| MI-FLEX-320 | 3" CI / PL / ST / LD x 2" CI / PL / ST / LD Flex coupling | 2.60" (66) | 3.18" (81) | 2.20" (56) | 2.50" (64) | 2.75" (70) | 90 | 2,160 | \$13.50 |
| MI-FLEX-400 | 4" CI / PL / ST / LD x 4" CI / PL / ST / LD Flex coupling | 4.02" (102) | 4.65" (118) | 4.02" (102) | 4.65" (118) | 4" (102) | 60 | 1,320 | \$18.25 |
| MI-FLEX-415 | 4" CI / PL / ST / LD x 1 1/2" CI / PL / ST / LD Flex coupling | 4.02" (102) | 4.50" (114) | 1.73" (44) | 1.97" (50) | 4" (102) | 60 | 1,800 | \$28.00 |
| MI-FLEX-420 | 4" CI / PL / ST / LD x 2" CI / PL / ST / LD Flex coupling | 4.02" (102) | 4.50" (114) | 2.20" (56) | 2.50" (64) | 4" (102) | 60 | 1,800 | \$25.50 |
| MI-FLEX-430 | 4" CI / PL / ST / LD x 3" CI / PL / ST / LD Flex coupling | 4.02" (102) | 4.50" (114) | 2.60" (66) | 3.18" (81) | 4" (102) | 60 | 1,440 | \$19.70 |
| MI-FLEX-500 | 5" CI / PL / ST / LD x 5" CI / PL / ST / LD Flex coupling | 5.20" (132) | 5.70" (145) | 5.20" (132) | 5.70" (145) | 4" (102) | 30 | 720 | \$30.90 |
| MI-FLEX-540 | 5" CI / PL / ST / LD x 4" CI / PL / ST / LD Flex coupling | 5.25" (133) | 5.66" (144) | 3.87" (98) | 4.33" (110) | 4" (102) | 30 | 720 | \$34.40 |
| MI-FLEX-600 | 6" CI / PL / ST / LD x 6" CI / PL / ST / LD Flex coupling | 6.30" (160) | 6.69" (170) | 6.30" (160) | 6.69" (170) | 6" (152) | 18 | 432 | \$39.10 |
| MI-FLEX-640 | 6" CI / PL / ST / LD x 4" CI / PL / ST / LD Flex coupling | 6.29" (160) | 6.75" (171) | 4.08" (104) | 4.55" (116) | 5.75" (146) | 30 | 720 | \$45.90 |
| MI-FLEX-650 | 6" CI / PL / ST / LD x 5" CI / PL / ST / LD Flex coupling | 5.97" (152) | 6.54" (166) | 5.15" (131) | 5.65" (144) | 5.75" (146) | 30 | 720 | \$48.60 |
| MI-FLEX-800 | 8" CI / PL / ST / LD x 8" CI / PL / ST / LD Flex coupling | 8" (203) | 8.74" (222) | 8" (203) | 8.74" (222) | 6" (152) | 10 | 240 | \$60.10 |
| MI-FLEX-840 | 8" CI/PL/ST/LD x 4" CI/PL/ST/LD Flex coupling | 8" (203) | 8.74" (222) | 4.02" (102) | 4.65" (118) | 6" (152) | 10 | 240 | \$99.35 |
| MI-FLEX-860 | 8" CI / PL / ST / LD x 6" CI / PL / ST / LD Flex coupling | 8.05" (204) | 8.60" (218) | 5.85" (149) | 6.38" (162) | 6" (152) | 10 | 240 | \$72.60 |
| MI-FLEX-1000 | 10" CI / PL / ST / LD x 10" CI / PL / ST / LD Flex coupling | 10.10" (257) | 10.78" (274) | 10.24" (260) | 10.78" (274) | 6" (152) | 8 | 192 | \$90.25 |
| MI-FLEX-1008 | 10" CI / PL / ST / LD x 8" CI / PL / ST / LD Flex coupling | 9.60" (244) | 10.40" (264) | 7.75" (197) | 8.56" (217) | 6" (152) | 8 | 192 | \$98.85 |
| MI-FLEX-1200 | 12" CI / PL / ST / LD x 12" CI / PL / ST / LD Flex coupling | 12.05" (306) | 12.65" (321) | 12.05" (306) | 12.65" (321) | 6" (152) | 4 | 44 | \$105.30 |

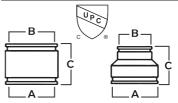
| | | CROSS REF | ERENCE | | |
|---------------|-------|------------|--------|-------------|---------|
| MIFAB | ANACO | FERNCO | HUSKY | MISSION | PASCO |
| MI-FLEX-125 | - | 1056-125 | - | MR 56 125 | 56125 |
| MI-FLEX-15125 | - | 1056-15125 | - | MR 56 15125 | 5615125 |
| MI-FLEX-150 | 6011 | 1056-150 | 6011 | MR 56 15 | 5615 |
| MI-FLEX-200 | 6023 | 1056-22 | 6023 | MR 56 22 | 5622 |
| MI-FLEX-215 | 6021 | 1056-215 | 6021 | MR 56 215 | 56215 |
| MI-FLEX-300 | 6035 | 1056-33 | 6035 | MR 56 33 | 5633 |
| MI-FLEX-320 | 6033 | 1056-32 | 6033 | MR 56 32 | 5632 |
| MI-FLEX-400 | 6043 | 1056-44 | 6043 | MR 56 44 | 5644 |
| MI-FLEX-415 | - | 1056-415 | - | MR 56 415 | 56415 |
| MI-FLEX-420 | 6040 | 1056-42 | 6040 | MR 56 42 | 5642 |
| MI-FLEX-430 | 6041 | 1056-43 | 6041 | MR 56 43 | 5643 |
| MI-FLEX-500 | - | 1056-55 | - | MR 56 55 | 5655 |
| MI-FLEX-540 | - | 1056-540 | - | MR 56 54 | 5654 |
| MI-FLEX-600 | - | 1056-66 | - | MR 56 66 | 5666 |
| MI-FLEX-640 | - | 1056-64 | - | MR 56 64 | 5664 |
| MI-FLEX-650 | - | 1056-65 | - | MR 56 65 | 5665 |
| MI-FLEX-800 | - | 1056-88 | - | MR 56 88 | 5688 |
| MI-FLEX-840 | - | 1056-84 | - | MR 56 84 | 5684 |
| MI-FLEX-860 | - | 1056-86 | - | MR 56 86 | 5686 |
| MI-FLEX-1000 | - | 1056-1010 | - | MR 56 1010 | 561010 |
| MI-FLEX-1008 | - | 1056-1008 | - | MR 56 1008 | 561008 |
| MI-FLEX-1200 | - | 1056-1212 | - | MR 56 1212 | 561212 |





MI-FLEX-CC

FLEXIBLE COUPLINGS - CONCRETE TO CI OR PLASTIC



MIFAB's MI-FLEX-CC Series of flexible rubber couplings are used to connect concrete pipe to cast iron or plastic pipe.

Note: Tighten bolts to 60 inch lbs. min. / max torque. Tested to maintain 4.3 p.s.i. maximum line pressure (10' head pressure). Tested and Certified to ASTM Standard 1173-2010. All models are listed with I.A.P.M.O. (U.P.C.). 5/16" driver required to tighten bolts.

(U.F.C.), 5/16 criver required to tighten botts.

All models are listed to the National Plumbing Code of Canada and relevant Canadian Standard(s) and bear the cUPC mark of conformity. All models are manufactured in compliance with ASTM 1173-2010. Non constant temperature rating is 140 F. Stainless Steel Clamps and 5/16" hex head bolts are made fromType 300 Stainless Steel.



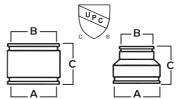
"We might be a small outfit but we still know quality. MIFAB's couplings are high quality - they always have been." - Malcolm Enos, Denos Plumbing & Heating, Markham, Ontario, Canada

| MODEL | PIPE SIZE | A | | В | | С | CARTON | PALLET | LIST PRICE, |
|----------------|--------------------------------------|----------------|----------------|----------------|----------------|----------------|----------|----------|-------------|
| NUMBER | | MIN | MAX | MIN | MAX | HEIGHT | QUANTITY | QUANTITY | Each Piece |
| MI-FLEX-CC-400 | 4" Concrete x 4" CI / PL coupling | 5.56" (141) | 6.27" (159) | 4.30" (109) | 5.02" (128) | 3.95" (100) | 60 | 1,200 | \$36.75 |
| MI-FLEX-CC-600 | 6" Concrete x 6" CI / PL coupling | 7.78" (197) | 8.49" (215) | 6.38" (162) | 7.10" (180) | 5.81" (148) | 20 | 400 | \$43.25 |
| MI-FLEX-CC-640 | 6" Concrete x 4" CI / PL coupling | 7.75" (197) | 8.55" (217) | 4.31" (109) | 5.10" (130) | 5.91" (150) | 20 | 500 | \$45.90 |

| CROSS REFERENCE | | | | | | | | | | | |
|-----------------|----------------------------------------|---------|---|----------|-------|--|--|--|--|--|--|
| MIFAB | MIFAB ANACO FERNCO HUSKY MISSION PASCO | | | | | | | | | | |
| MI-FLEX-CC-400 | - | 1006-44 | - | MR 06 44 | 56644 | | | | | | |
| MI-FLEX-CC-600 | - | 1006-66 | - | MR 06 66 | 56666 | | | | | | |
| MI-FLEX-CC-640 | - | 1006-64 | - | MR 06 64 | 56664 | | | | | | |

MI-FLEX-CL

FLEXIBLE COUPLINGS - CLAY TO CI OR PLASTIC



MIFAB's MI-FLEX-CL Series of flexible rubber couplings are used to connect clay pipe to cast iron or plastic pipe.

Note: Tighten bolts to 60 inch lbs. min. / max torque. Tested to maintain 4.3 p.s.i. maximum line pressure (10' head pressure) Tested and Certified to ASTM Standard 1173-2010. All models are listed with I.A.P.M.O. (U.P.C.) 5/16" driver required to tighten bolts.



All models are listed to the National Plumbing Code of Canada and relevant Canadian Standard(s) and bear the cUPC mark of conformity®. All models are manufactured in compliance with ASTM 1173-2010 and CSA B602-2016. Non constant temperature rating is 140 F. Stainless Steel Clamps and 5/16" hex head bolts are made from Type 300 Stainless Steel.

| MODEL | PIPE SIZE | F | \ | | В | С | CARTON | PALLET | LIST PRICE, |
|-----------------|------------------------------------------|-----------------|-----------------|----------------|-----------------|-----------------|----------|----------|-------------|
| NUMBER | PIPE SIZE | MIN | MAX | MIN | MAX | HEIGHT | QUANTITY | QUANTITY | Each Piece |
| MI-FLEX-CL-400 | 4" Clay x 4" Cl / PL Flexible coupling | 4.75" (121) | 5.38" (137) | 4" (102) | 4.63" (118) | 4" (102) | 60 | 1,200 | \$18.25 |
| MI-FLEX-CL-500 | 5" Clay x 5" Cl / PL Flexible coupling | 5.61" (142) | 6.20" (157) | 5.15" (131) | 5.65" (144) | 5" (127) | 30 | 360 | \$30.95 |
| MI-FLEX-CL-640 | 6" Clay x 4" CI / PL Flexible coupling | 7" (178) | 7.56" (192) | 3.87" (98) | 4.41" (112) | 5 1/2" (140) | 20 | 500 | \$45.90 |
| MI-FLEX-CL-600 | 6" Clay x 6" CI / PL Flexible coupling | 7.05" (179) | 7.56" (192) | 6.15" (156) | 6.69" (170) | 6" (152) | 20 | 400 | \$39.10 |
| MI-FLEX-CL-860 | 8" Clay x 6" CI / PL Flexible coupling | 8.80" (224) | 9.43" (240) | 5.90" (150) | 6.31" (160) | 6" (152) | 8 | 192 | \$74.60 |
| MI-FLEX-CL-800 | 8" Clay x 8" Cl / PL Flexible coupling | 9.10" (231) | 9.90" (251) | 7.87" (200) | 8.75" (222) | 6" (152) | 8 | 192 | \$60.10 |
| MI-FLEX-CL-1000 | 10" Clay x 10" CI / PL Flexible coupling | 11.75" (298) | 12.70" (323) | 9.75" (248) | 10.75" (273) | 5.75" (146) | 8 | 88 | \$90.25 |

| CROSS REFERENCE | | | | | | | | |
|--------------------------------------|---|-----------|---|------------|---------|--|--|--|
| MIFAB ANACO FERNCO HUSKY MISSION PAS | | | | | | | | |
| MI-FLEX-CL-400 | - | 1002-44 | - | MR 02 44 | 56244 | | | |
| MI-FLEX-CL-500 | - | 1002-55 | - | MR 02 55 | - | | | |
| MI-FLEX-CL-640 | - | 1002-64 | - | MR 02 64 | 56264 | | | |
| MI-FLEX-CL-600 | - | 1002-66 | - | MR 02 66 | 56266 | | | |
| MI-FLEX-CL-860 | - | 1002-86 | - | MR 02 86 | - | | | |
| MI-FLEX-CL-800 | - | 1002-88 | - | MR 02 88 | 56288 | | | |
| MI-FLEX-CL-1000 | - | 1002-1010 | - | MR 02 1010 | 5621010 | | | |





EXPANSION JOINTS



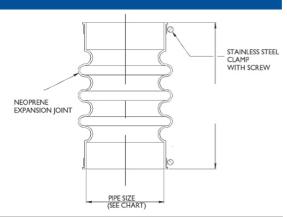
MIFAB's MI-FLEX-EXP Series of expansion joints are used to connect cast iron or plastic to cast iron or plastic pipe.

Note: Tighten bolts to 60 inch lbs. min. / max torque. Tested

4.3 p.s.i. maximum line pressure (10' head pressure) 5/16" driver required to tighten bolts.

"I've been ordering MIFAB MI-HUB no hub couplings for the past 5 years. They make the ordering process simple and easy to do business with."

- Bruce Hanson, Tri Rep Sales, Houston, TX



| MODEL NUMBER | PIPE SIZE | C HEIGHT | LIST PRICE, Each Piece |
|---------------|-----------|-------------|------------------------|
| MI-FLEX-EXP-2 | 2" x 2" | 7 1/8" | \$44.00 |
| MI-FLEX-EXP-3 | 3" x 3" | 8 1/8" | \$48.00 |
| MI-FLEX-EXP-4 | 4" x 4" | 8 5/8" | \$60.00 |
| MI-FLEX-EXP-6 | 6" x 6" | 8 5/8" | \$80.00 |
| MI-FLEX-EXP-8 | 8" x 8" | 11" | \$135.00 |

| CROSS REFERENCE | | | | | | | | | |
|----------------------------------------|---|------|---|------------|---|--|--|--|--|
| MIFAB ANACO FERNCO HUSKY MISSION PASCO | | | | | | | | | |
| MI-FLEX-EXP-2 | - | XJ-2 | - | MR56 22EXP | - | | | | |
| MI-FLEX-EXP-3 | - | XJ-3 | - | MR56 33EXP | - | | | | |
| MI-FLEX-EXP-4 | - | XJ-4 | - | MR56 44EXP | - | | | | |
| MI-FLEX-EXP-6 | - | - | - | - | - | | | | |
| MI-FLEX-EXP-8 | - | - | - | - | - | | | | |

HUB-TRS

SHIELDED TRANSITION COUPLINGS - PL / ST OR XHCI TO COPPER



MIFAB's MI-HUB-TRS Series of shielded transition couplings are used to connect plastic, steel, or extra heavy cast iron pipe to copper pipe.

Note: Tighten bolts to 60 inch lbs. min. / max torque. Tested to maintain 4.3 p.s.i. maximum line pressure (10' head pressure)

Tested and Certified to ASTM Standard 1460-2012. All models are listed with I.A.P.M.O. (U.P.C.) 5/16" driver required to tighten bolts. All models are listed to the National Plumbing Code of Canada and relevant $Canadian\,Standard(s)\,and\,bear\,the\,cUPC\,mark\,of\,conformity@.\,All\,models\,are\,manufactured\,in\,compliance$ with ASTM 1460-2010 and CSA B602-2016. Non constant temperature rating is 140 F. Stainless Steel Clamps and 5/16" hex head bolts are made from Type 300 Stainless Steel.





| MODEL NUMBER | PIPE SIZE | A WIDTH | B WIDTH | C HEIGHT | CARTON QUANTITY | PALLET QUANTITY | LIST PRICE, Each Piece |
|----------------|------------------------------------------------------------|-------------|-------------|-------------|-----------------|--------------------|---------------------------|
| MI-HUB-TRS-330 | 3" Plastic, Steel or Extra Heavy Cast Iron TO 3" Copper | 3.37" (86) | 3.52" (89) | 2.13" (54) | 100 | 2,400 | \$13.00 |
| MI-HUB-TRS-440 | 4" Plastic, Steel or Extra Heavy Cast Iron TO 4" Copper | 4.36" (111) | 4.44" (113) | 2.13" (54) | 100 | 2,400 | \$17.75 |

| CROSS REFERENCE | | | | | | | |
|----------------------------------------|---|---------|---|-------|---------|--|--|
| MIFAB ANACO FERNCO HUSKY MISSION PASCO | | | | | | | |
| MI-HUB-TRS-330 | - | 3007-33 | - | PK-33 | 5833-PK | | |
| MI-HUB-TRS-440 | - | 3007-44 | - | PK-44 | 5844-PK | | |





MI-HUB-TR

SHIELDED TRANSITION COUPLINGS - CI, PL OR ST TO CI, PL OR ST.





MIFAB's MI-HUB-TR Series of shielded transition couplings are used to connect cast iron, plastic or steel pipe to cast iron, plastic or steel pipe.

Note: Tighten bolts to 60 inch lbs. min. / max torque. Tested to maintain 4.3 p.s.i. maximum line pressure (10' head pressure) Tested and Certified to ASTM Standard 1460-2012. All models are listed with I.A.P.M.O. (U.P.C.) 5/16" driver required to tighten bolts. All models are listed to the National Plumbing Code of Canada and relevant Canadian Standard(s) and bear the cUPC mark of conformity®. All models are manufactured in compliance with ASTM 1460-2012 and CSA B602-2016. Non constant temperature rating is 140 F. Stainless Steel Clamps and 5/16" hex head bolts are made from Type 300 Stainless Steel.



| MODEL NUMBER | PIPE SIZE | A WIDTH | B WIDTH | C HEIGHT | CARTON QUANTITY | PALLET QUANTITY | LIST PRICE, Each Piece |
|-----------------|-------------------------------------------------------------------------|-------------|-------------|-------------|-----------------|--------------------|---------------------------|
| MI-HUB-TR-150 | 1 1/2" CI / PL / ST x 1 1/2" CI / PL / ST- Shielded Transition coupling | 1.95" (50) | 1.95" (50) | 2.13" (54) | 100 | 7,200 | \$7.25 |
| MI-HUB-TR-200 | 2" CI / PL / ST x 2" CI / PL / ST- Shielded Transition coupling | 2.28" (58) | 2.34" (59) | 2.13" (54) | 100 | 4,800 | \$7.25 |
| MI-HUB-TR-215 | 2" CI / PL / ST x 1 1/2" CI / PL / ST- Shielded Transition coupling | 1.93" (49) | 2.40" (61) | 2.13" (54) | 100 | 4,800 | \$9.70 |
| MI-HUB-TR-330 | 3" CI / PL / ST x 3" CI / PL / ST- Shielded Transition coupling | 3.37" (86) | 3.52" (89) | 2.13" (54) | 100 | 2,400 | \$11.10 |
| MI-HUB-TR-430 | 4" CI / PL / ST x 3" CI / PL / ST – Shielded Transition Coupling | 4.46" (113) | 3.46" (88) | 2.13" (54) | 100 | 2,400 | \$16.20 |
| MI-HUB-TR-440 | 4" CI x 4" CI / PL / ST- Shielded Transition coupling | 4.36" (111) | 4.44" (113) | 2.13" (54) | 100 | 2,400 | \$12.10 |
| MI-HUB-TR-550 | 5" CI x 5" CI / PL / ST- Shielded Transition coupling | 5" (127) | 5.18" (132) | 3" (76) | 30 | 720 | \$26.05 |
| MI-HUB-TR-660 | 6" CI x 6" CI / PL / ST- Shielded Transition coupling | 6.52" (166) | 6.15" (156) | 3" (76) | 30 | 720 | \$34.85 |
| MI-HUB-TR-880 | 8" CI x 8" CI / PL / ST- Shielded Transition coupling | 8.50" (216) | 8.31" (211) | 3.81" (97) | 20 | 320 | \$47.40 |

| CROSS REFERENCE | | | | | | | | | | |
|-----------------|----------------------------------------|----------|--------|-------|---------|--|--|--|--|--|
| MIFAB | MIFAB ANACO FERNCO HUSKY MISSION PASCO | | | | | | | | | |
| MI-HUB-TR-150 | 5010-C | 3000-150 | 5010-C | CP150 | 58150CP | | | | | |
| MI-HUB-TR-200 | 5020-C | 3000-22 | 5020-C | CP200 | 58200CP | | | | | |
| MI-HUB-TR-215 | 5023-C | 3000-215 | 5023-C | CP215 | 58215CP | | | | | |
| MI-HUB-TR-330 | 5030-C | 3000-33 | 5030-C | CP33 | 5833CP | | | | | |
| MI-HUB-TR-430 | 5041-C | 3000-43 | 5041-C | CP43 | - | | | | | |
| MI-HUB-TR-440 | 5040-C | 3000-44 | 5040-C | CP44 | 5844CP | | | | | |
| MI-HUB-TR-550 | 5050-C | 3000-55 | 5050-C | CP55 | 5855CP | | | | | |
| MI-HUB-TR-660 | 5060-C | 3000-66 | 5060-C | CP66 | 5866CP | | | | | |
| MI-HUB-TR-880 | 5080-C | 3000-88 | 5080-C | CP88 | 5888CP | | | | | |

MI-HUB-TRC

SHIELDED TRANSITION COUPLINGS - CI, PL OR ST TO COPPER OR PL.





MIFAB's MI-HUB-TRC Series of shielded transition couplings are used to connect cast iron, plastic or steel pipe to copper or plastic pipe.

Note: Tighten bolts to 60 inch lbs. min. / max torque. Tested to maintain 4.3 p.s.i. maximum line pressure (10' head pressure). Tested and Certified to ASTM Standard 1460-2012. All models are listed with I.A.P.M.O. (U.P.C.) 5/16" driver required to tighten bolts. All models are listed to the National Plumbing Code of Canada and relevant Canadian Standard(s) and bear the cUPC mark of conformity®. All models are manufactured in compliance with ASTM 1460-2012 and CSA B602-2016. Non constant temperature rating is 140 F. Stainless Steel Clamps and 5/16" hex head bolts are made from Type 300 Stainless Steel.



| MODEL NUMBER | PIPE SIZE | A WIDTH | B WIDTH | C HEIGHT | CARTON QUANTITY | PALLET QUANTITY | LIST PRICE, Each Piece |
|-----------------|---------------------------------------------------------------------------------|-------------|-------------|-------------|-----------------|--------------------|---------------------------|
| MI-HUB-TRC-1125 | 1 1/2" CI / PL / ST x 1 1/4" Copper or 1 1/4" PL - Shielded Transition coupling | 1.91" (49) | 1.35" (34) | 2.13" (54) | 100 | 7,200 | \$11.75 |
| MI-HUB-TRC-150 | 1 1/2" CI / PL / ST x 1 1/2" Copper or 1 1/4" PL - Shielded Transition coupling | 1.95" (50) | 1.64" (42) | 2.13" (54) | 100 | 7,200 | \$10.15 |
| MI-HUB-TRC-2125 | 2" CI / PL / ST x 1 1/4" Copper or 1" PL - Shielded Transition coupling | 2.36" (60) | 1.29" (33) | 2.13" (54) | 100 | 4,800 | \$17.00 |
| MI-HUB-TRC-215 | 1 1/2" CI / PL / ST x 2" Copper or 2" PL- Shielded Transition coupling | | 2.40" (61) | 2.13" (54) | 100 | 4,800 | \$10.15 |
| MI-HUB-TRC-220 | 2" CI / PL / ST x 2" Copper - Shielded Transition coupling | 2.28" (58) | 2.34" (59) | 2.13" (54) | 100 | 4,800 | \$13.35 |
| MI-HUB-TRC-320 | 3" Cl x 2" Copper - Shielded Transition coupling | 3.37" (86) | 2.34" (59) | 2.13" (54) | 100 | 2,400 | \$15.10 |
| MI-HUB-TRC-330 | 3" Cl x 3" Copper - Shielded Transition coupling | 3.37" (86) | 3.52" (89) | 2.13" (54) | 100 | 2,400 | \$14.35 |
| MI-HUB-TRC-430 | RC-430 4" Cl x 3" Copper - Shielded Transition coupling | | 3.46" (88) | 2.13" (54) | 100 | 2,400 | \$15.35 |
| MI-HUB-TRC-440 | 4" Cl x 4" Copper - Shielded Transition coupling | 4.36" (111) | 4.44" (113) | 2.13" (54) | 100 | 2,400 | \$15.10 |

| | CROSS REFERENCE | | | | | | | |
|----------------------------------------|-----------------|-----------|--------|--------|----------|--|--|--|
| MIFAB ANACO FERNCO HUSKY MISSION PASCO | | | | | | | | |
| MI-HUB-TRC-1125 | 5010-C | 3001-1125 | 5010-C | CK1125 | 581125CK | | | |
| MI-HUB-TRC-150 | 5011-C | 3001-150 | 5011-C | CK115 | 58115CK | | | |
| MI-HUB-TRC-2125 | 5024-C | 3001-2125 | 5024-C | CK2125 | 582125CK | | | |
| MI-HUB-TRC-215 | 5022-C | 3001-215 | 5022-C | CK215 | 58215CK | | | |
| MI-HUB-TRC-220 | 5021-C | 3001-22 | 5021-C | CK22 | 5822CK | | | |
| MI-HUB-TRC-320 | 5031-C | 3001-32 | 5031-C | CK32 | 5832CK | | | |
| MI-HUB-TRC-330 | 5032-C | 3001-33 | 5032-C | CK33 | 5833CK | | | |
| MI-HUB-TRC-430 | 5043-C | 3001-43 | 5043-C | CK43 | 5843CK | | | |
| MI-HUB-TRC-440 | 5044-C | 3001-44 | 5044-C | CK44 | 5844CK | | | |





MI-HUB-TRP

SHIELDED TRANSITION COUPLINGS - PL, ST, XHCI TO PL, ST OR XHCI



MIFAB's MI-HUB-TRP Series of shielded transition couplings are used to connect plastic, steel or extra heavy cast iron pipe to plastic, steel or extra heavy cast iron pipe.

Note: Tighten bolts to 60 inch lbs. min. / max torque. Tested to maintain 4.3 p.s.i. maximum line pressure (10' head pressure)

Tested and Certified to ASTM Standard 1460-2012. All models are listed with I.A.P.M.O. (U.P.C.) 5/16" driver required to tighten bolts. All models are listed to the National Plumbing Code of Canada and relevant Canadian Standard(s) and bear the cUPC mark of conformity®. All models are manufactured in compliance with ASTM 1460-2012 and CSA B602-2016. Non constant temperature rating is 140 F. Stainless Steel Clamps and 5/16" hex head bolts are made from Type 300 Stainless Steel.





| MODEL NUMBER | PIPE SIZE | A WIDTH | B WIDTH | C HEIGHT | CARTON QUANTITY | PALLET QUANTITY | LIST PRICE, Each Piece |
|----------------|------------------------------------------------------------------------------|-------------|-------------|-------------|-----------------|--------------------|---------------------------|
| MI-HUB-TRP-330 | 3" PL / ST or XH CI x 3" PL / ST, or XH CI - Shielded Transition coupling | 3.37" (86) | 3.52" (89) | 2.13" (54) | 100 | 2,400 | \$11.65 |
| MI-HUB-TRP-430 | 4" PL / ST or XH CI x 3" PL / ST, or XH CI - Shielded Transition coupling | 4.46" (113) | 3.46" (88) | 2.13" (54) | 100 | 2,400 | \$15.00 |
| MI-HUB-TRP-440 | 4" PL / ST or XH CI x 4" PL / ST, or XH CI - Shielded Transition coupling | 4.36" (111) | 4.44" (113) | 2.13" (54) | 100 | 2,400 | \$13.60 |
| MI-HUB-TRP-660 | 6" PL / ST or XH CI x 6" PL / ST, or XH CI - Shielded Transition coupling | 6.52" (166) | 6.15" (156) | 3" (76) | 100 | 2,400 | \$34.85 |

CROSS REFERENCE

| MIFAB | ANACO | FERNCO | HUSKY | MISSION | PASCO |
|----------------|--------|---------|--------|---------|--------|
| MI-HUB-TRP-330 | 5304-C | 3005-33 | 5304-C | P-300 | 58300P |
| MI-HUB-TRP-430 | 5406-C | 3005-43 | 5406-C | P-430 | 58430P |
| MI-HUB-TRP-440 | 5405-C | 3005-44 | 5405-C | P-400 | 58400P |
| MI-HUB-TRP-660 | 5601-C | 3005-66 | 5601-C | P-600 | 58600P |

MI-HUB-TRT

SHIELDED TRANSITION COUPLINGS - CI, PL OR ST TO TUBULAR



MIFAB's MI-HUB-TRT Series of shielded transition couplings are used to connect cast iron, plastic or steel pipe to tubular pipe.

Note: Tighten bolts to 60 inch lbs. min. / max torque. Tested to maintain 4.3 p.s.i. maximum line pressure (10' head pressure)

Tested and Certified to ASTM Standard 1460-2012. All models are listed with I.A.P.M.O. (U.P.C.) 5/16" driver required to tighten bolts. All models are listed to the National Plumbing Code of Canada and relevant Canadian Standard(s) and bear the cUPC mark of conformity®. All models are manufactured in compliance with ASTM 1460-2012 and CSA B602-2016. Non constant temperature rating is 140 F. Stainless Steel Clamps and 5/16" hex head bolts are made from Type 300 Stainless Steel.





| MODEL NUMBER | PIPE SIZE | A WIDTH | B WIDTH | C HEIGHT | CARTON QUANTITY | PALLET QUANTITY | LIST PRICE, Each Piece |
|----------------|------------------------------------------------------------------------|------------|------------|-------------|--------------------|--------------------|---------------------------|
| MI-HUB-TRT-150 | 1 1/2" CI / PL / ST x 1 1/2" Tubular - Shielded Transition coupling | 1.95" (50) | 1.64" (42) | 2.13" (54) | 100 | 4,800 | \$11.90 |
| MI-HUB-TRT-155 | 1 1/2" Tubular x 1 1/2" Tubular - Shielded Transition coupling | 1.95" (50) | 1.64" (42) | 2.13" (54) | 100 | 4,800 | \$13.80 |
| MI-HUB-TRT-215 | 2" CI / PL / ST x 1 1/2" Tubular - Shielded Transition coupling | 1.93" (49) | 2.40" (61) | 2.13" (54) | 100 | 4,800 | \$13.35 |

| CROSS REFERENCE | | | | | | | |
|-----------------|--------|----------|--------|---------|----------|--|--|
| MIFAB | ANACO | FERNCO | HUSKY | MISSION | PASCO | | |
| MI-HUB-TRT-150 | 5108-C | 3002-150 | 5108-C | T-150 | 58150T | | |
| MI-HUB-TRT-155 | 5109-C | 3002-155 | 5109-C | BWT-150 | 58150BWT | | |
| MI-HUB-TRT-215 | 5210-C | 3002-215 | 5210-C | T-215 | 58215T | | |





MI-HUB-TRCC

SHIELDED TRANSITION COUPLINGS - Copper to Copper or PL



MIFAB's MI-HUB-TRCC Series of shielded transition couplings are used to connect copper pipe to copper or plastic pipe.

Note: Tighten bolts to 60 inch lbs. min. / max torque. Tested to maintain 4.3 p.s.i. maximum line pressure (10' head pressure)

Tested and Certified to ASTM Standard 1460-2012. All models are listed with I.A.P.M.O. (U.P.C.) 5/16" driver required to tighten bolts. All models are listed to the National Plumbing Code of Canada and relevant Canadian Standard(s) and bear the cUPC mark of conformity®. All models are manufactured in compliance with ASTM 1460-2010 and CSA B602-2016. Non constant temperature rating is 140 F. Stainless Steel Clamps and 5/16" hex head bolts are made from Type 300 Stainless Steel.



"MIFAB's no hub couplings were in the specifications and the pricing was competitive."

- Anthony J. Lampuri, ABL Mechanical, Raleigh, NC

| MODEL NUMBER | PIPE SIZE | A WIDTH | B WIDTH | C HEIGHT | CARTON QUANTITY | PALLET QUANTITY | LIST PRICE, Each Piece |
|------------------|--------------------------------------------------------------------|------------|------------|-------------|-----------------|--------------------|---------------------------|
| MI-HUB-TRCC-1125 | 1 1/2" Copper or 1 1/4" Plastic TO 1 1/4" Copper or 1" Plastic | 1.91" (49) | 1.35" (34) | 2.13" (54) | 100 | 7,200 | \$18.00 |
| MI-HUB-TRCC-150 | 1 1/2" Copper or 1 1/4" Plastic TO 1 1/2" Copper or 1 1/4" Plastic | 1.95" (50) | 1.64" (42) | 2.13" (54) | 100 | 7,200 | \$11.00 |
| MI-HUB-TRCC-215 | 2" Copper TO 1 1/2" Copper or 1 1/4" Plastic | 1.93" (49) | 2.40" (61) | 2.13" (54) | 100 | 7,200 | \$11.75 |
| MI-HUB-TRCC-220 | 2" Copper TO 2" Copper | 2.28" (58) | 2.34" (59) | 2.13" (54) | 100 | 7,200 | \$11.75 |
| MI-HUB-TRCC-330 | 3" Copper TO 3" Copper | 3.37" (86) | 3.52" (89) | 2.13" (54) | 100 | 7,200 | \$13.40 |

| CROSS REFERENCE | | | | | | | | |
|----------------------------------------|---|----------|---|-------|--------|--|--|--|
| MIFAB ANACO FERNCO HUSKY MISSION PASCO | | | | | | | | |
| MI-HUB-TRCC-1125 | - | - | - | K1125 | - | | | |
| MI-HUB-TRCC-150 | - | 3003-150 | - | K150 | 58150K | | | |
| MI-HUB-TRCC-215 | - | 3003-215 | - | K215 | 58215K | | | |
| MI-HUB-TRCC-220 | - | 3003-22 | - | K200 | 58200K | | | |
| MI-HUB-TRCC-300 | - | 3003-33 | - | K300 | 58300K | | | |

MI-HUB-TRTW

SHIELDED TRANSITION COUPLINGS - THINWALL PL TO SCH. 40 PL OR ST





MIFAB's MI-HUB-TRTW Series of shielded transition couplings are used to connect thinwall plastic to Schedule 40 plastic plastic or steel pipe.

Note: Tighten bolts to 60 inch lbs. min. / max torque. Tested to maintain 4.3~p.s.i. maximum line pressure (10' head pressure)

Tested and Certified to ASTM Standard 1460-2012. All models are listed with I.A.P.M.O. (U.P.C.) 5/16" driver required to tighten bolts. All models are listed to the National Plumbing Code of Canada and relevant Canadian Standard(s) and bear the cUPC mark of conformity®. All models are manufactured in compliance with ASTM 1460-2010 and CSA B602-2016. Non constant temperature rating is 140 F. Stainless Steel Clamps and 5/16" hex head bolts are made from Type 300 Stainless Steel.



| MODEL NUMBER | PIPE SIZE | A WIDTH | B WIDTH | C HEIGHT | CARTON QUANTITY | PALLET QUANTITY | LIST PRICE, Each Piece |
|-----------------|-----------------------------------------------------------|-------------|-------------|-------------|-----------------|--------------------|---------------------------|
| MI-HUB-TRTW-440 | 4" Thinwall Plastic TO 4" Schedule 40 Plastic or Steel | 4.36" (111) | 4.44" (113) | 2.13" (54) | 100 | 2,400 | \$12.60 |

| CROSS REFERENCE | | | | | | | |
|----------------------------------------|---|---------|---|--------|---------|--|--|
| MIFAB ANACO FERNCO HUSKY MISSION PASCO | | | | | | | |
| MI-HUB-TRTW-440 | - | 3009-33 | - | TWP-44 | 5844TWP | | |





I-FLEX-DISH

DISHWASHER CONNECTOR

MIFAB's MI-FLEX-DISH connects a dishwasher hose to a sink drain or garbage disposer. They are made out of flexible PVC.

Note: Tighten bolts to 60 inch lbs. min. / max torque. Tested to maintain 4.3 p.s.i. maximum line pressure (10' head pressure)

5/16" driver required to tighten bolts.



(Typical Installation underneath a sink)

| MODEL NUMBER | PIPE SIZE | A WIDTH | B WIDTH | C HEIGHT | CARTON QUANTITY | LIST PRICE, Each Piece |
|----------------|-----------------|------------|------------|-------------|--------------------|---------------------------|
| MI-FLEX-DISH-1 | .75" or 1" x 1" | .64" (16) | .92" (23) | 2.70" (69) | 100 | \$3.80 |

| | CROSS REFERENCE | | | | | | |
|----------------------------------------|-----------------|---------|---|-----------|-----|--|--|
| MIFAB ANACO FERNCO HUSKY MISSION PASCO | | | | | | | |
| MI-FLEX-DISH-1 | - | DWC-100 | - | MRDWC 150 | 496 | | |

MI-FLEX-DTC

FLEXIBLE COUPLINGS - TUBULAR TO DRAIN PIPE

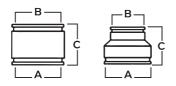


MIFAB's MI-FLEX-DTC Series of flexible rubber couplings are used to connect tubular traps to common household drain pipe for new installation, repairs and alterations.

Note: Tighten bolts to 60 inch lbs. min. / max torque. Tested to maintain 4.3 p.s.i. maximum line pressure (10' head pressure)

Tested and Certified to ASTM Standard 1173-2010. All models are listed with I.A.P.M.O. (U.P.C.) 5/16" driver required to tighten bolts. All models are listed to the National Plumbing Code of Canada and relevant Canadian Standard(s) and bear the cUPC mark of conformity®. All models are manufactured in compliance with ASTM 1173-2010 and CSA B602-2016. Non constant temperature rating is 140 F.

Stainless Steel Clamps and 5/16" hex head bolts are made from Type 300 Stainless Steel.



| MODEL | PIPE SIZE | | A | | В | С | CARTON | PALLET | LIST PRICE, |
|---------------------|--------------------------------------------------------------------------------------------------------|---------------|---------------|---------------|---------------|------------|----------|----------|----------------|
| NUMBER | PIPE SIZE | MIN | MAX | MIN | MAX | HEIGHT | QUANTITY | QUANTITY | Each Piece |
| MI-FLEX- DTC-150 | 1 1/4" or 1 1/2" tubular traps to 1 1/4" or 1 1/2" drain piping | 1.46" (37) | 1.69" (43) | 1.95" (50) | 2.16" (55) | 2.25" (57) | 100 | 6,300 | \$6.35 |
| MI-FLEX- DTC-215 | 1 1/4" or 1 1/2" tubular traps to 2" drain piping (except copper. For 2" copper, use MI-FI FX-DTC-150) | 1.46" (37) | 1.70" (43) | 2.38" (61) | 2.62" (67) | 2.31" (59) | 100 | 6,300 | \$10.30 |

| CROSS REFERENCE | | | | | | |
|-----------------|-------|---------|-------|-----------|-------|--|
| MIFAB | ANACO | FERNCO | HUSKY | MISSION | PASCO | |
| MI-FLEX-DTC-150 | - | DTC-150 | - | MRTC 150 | 5915 | |
| MI-FLEX-DTC-215 | - | DTC-215 | - | MRDTC 215 | 5925 | |





C1440-NH

EXPANDABLE MECHANICAL STOPPERS



MIFAB's C1440-NH Series of expandable mechanical stoppers are used to test gravity flow, non pressure DWV and sewer systems.

The plastic plug will expand into the pipe opening as it is tightened. The C1440-NH Series meet and exceed the ASTM Standard C425 requirements.

"We love the ease of use of MIFAB's no hub couplings. They save us money on labor costs during all of our projects."

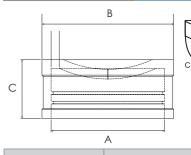
- Paul Weisenberg, Weisenberg Plumbing, New York, NY

| MODEL NUMBER | PIPE SIZE | LIST PRICE, Each Piece |
|--------------|------------------------------------------------------------------------------|------------------------|
| C1441.5-NH | 1 1/2" Cast Iron, Schedule 40 Plastic or Steel | \$3.20 |
| C1442-NH | 2" Cast Iron, Schedule 80 Plastic or 1 1/2" Schedule 40 Plastic Hub | \$3.50 |
| C1443-NH | 3" Cast Iron, Schedule 40 Plastic, Steel, SDR 35 Plastic, Copper (DWV), Clay | \$4.50 |
| C1444-NH | 4" Cast Iron, Schedule 40 Plastic, Steel, SDR 35 Plastic, Copper (DWV), Clay | \$7.15 |

| CROSS REFERENCE | | | | | | | |
|-----------------|------------------------------|---|---|--------|------|--|--|
| MIFAB | MIFAB ANACO FERNCO HUSKY MIS | | | | | | |
| C1441.5-NH | - | - | - | ST-152 | 4803 | | |
| C1442-NH | - | - | - | ST-201 | 4804 | | |
| C1443-NH | - | - | - | ST-301 | 4806 | | |
| C1444-NH | - | - | - | ST-402 | 4808 | | |

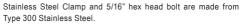
MI-EC END CAPS

UP



MIFAB's flexible rubber end caps are used to cap pipe ends, cleanouts and open pipes. They are suitable for above ground or underground use on cast iron, steel, PVC or ABS pipes.

Tested and Certified to I.A.P.M.O. Standard PS 90-06. All models are isted with I.A.P.M.O. (U.P.C.) 5/16" driver required to tighten bolts. All models are listed to the National Plumbing Code of Canada and relevant Canadian Standard(s) and bear the cUPC mark of conformity®. All models are manufactured in compliance with IAPMO PS 90-06 and CSA B602-2016. Non constant temperature rating is 140 F.





| MODEL NUMBER | PIPE SIZE | WIDTH | B WIDTH | C HEIGHT | QUANTITY | QUANTITY | Each Piece |
|--------------|-----------|-------------|-------------|-------------|----------|----------|------------|
| MI-EC-150 | 1 1/2" | 1.61" (41) | 1.95" (50) | 1.15" (29) | 160 | 11,520 | \$5.00 |
| MI-EC-200 | 2" | 1.94" (49) | 2.48" (63) | 1.25" (32) | 150 | 10,350 | \$5.70 |
| MI-EC-300 | 3" | 3.09" (79) | 3.63" (92) | 1.39" (35) | 100 | 4,800 | \$7.20 |
| MI-EC-400 | 4" | 3.96" (101) | 4.60" (117) | 1.65" (42) | 80 | 3,200 | \$9.50 |
| MI-EC-500 | 5" | 5.03" (128) | 5.85" (149) | 2.09" (53) | 40 | - | \$12.40 |
| MI-EC-600 | 6" | 5.73" (146) | 6.62" (168) | 2.20" (56) | 40 | - | \$12.70 |
| MI-EC-800 | 8" | 7.70" (196) | 8.85" (225) | 2.95" (75) | 40 | - | \$25.75 |

| | CROSS REFERENCE | | | | | | | |
|-----------|-----------------|--------|-------|----------|-------|--|--|--|
| MIFAB | ANACO | FERNCO | HUSKY | MISSION | PASCO | | | |
| MI-EC-150 | 9329 | QC-101 | 9329 | 0701 011 | 4417 | | | |
| MI-EC-200 | 9330 | QC-102 | 9330 | 0702 019 | 4418 | | | |
| MI-EC-300 | 9331 | QC-103 | 9331 | 0703 017 | 4419 | | | |
| MI-EC-400 | 9332 | QC-104 | 9332 | 0704 015 | 4422 | | | |
| MI-EC-500 | - | QC-105 | - | 0705 020 | 4840 | | | |
| MI-EC-600 | - | QC-106 | - | 0706 028 | 4841 | | | |
| MI-EC-800 | - | QC-108 | - | 0708 016 | 4842 | | | |





MI-ELB

ELBOWS

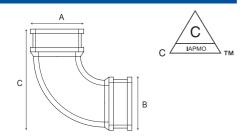


MIFAB's MI-ELB Series of flexible rubber Elbows are used to connect all common household drain, waste and vent pipes quickly. They are extra long to replace fittings cut out at the joint during alteration or repair.

All models are listed with I.A.P.M.O.

Non constant temperature rating is 140 F.

Stainless Steel Clamps and 5/16" hex head bolts are made from Type 300 Stainless Steel.



| MODEL NUMBER | PIPE SIZE | A WIDTH | B WIDTH | C HEIGHT | CARTON QUANTITY | PALLET QUANTITY | LIST PRICE, Each Piece |
|--------------|--------------|-------------|-------------|-------------|-----------------|--------------------|---------------------------|
| MI-ELB-150 | 1 1/2" Elbow | 1.90" (48) | 1.90" (48) | 4.46" (113) | 50 | 2,700 | \$14.30 |
| MI-ELB-200 | 2" Elbow | 2.31" (59) | 2.31" (59) | 5.17" (131) | 20 | 1,680 | \$15.20 |
| MI-ELB-300 | 3" Elbow | 3.44" (87) | 3.44" (87) | 7.87" (200) | 20 | 560 | \$22.60 |
| MI-ELB-400 | 4" Elbow | 4.44" (113) | 4.44" (113) | 9.63" (245) | 6 | 294 | \$33.70 |

CROSS REFERENCE

| MIFAB | ANACO | FERNCO | HUSKY | MISSION | PASCO |
|------------|-------|--------|-------|----------|-------|
| MI-ELB-150 | - | QL-150 | - | M9OL 150 | 5815 |
| MI-ELB-200 | - | QL-200 | - | M9OL 200 | 5822 |
| MI-ELB-300 | - | QL-300 | - | M9OL 300 | 5833 |
| MI-ELB-400 | - | QL-400 | - | M9OL 400 | 5844 |

MI-TEE

TEES

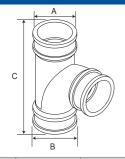


MIFAB's MI-TEE Series of flexible rubber Tees are used to connect all common household drain, waste and vent pipes quickly. They are extra long to replace fittings cut out at the joint during alteration or repair.

All models are listed with I.A.P.M.O.

Non constant temperature rating is 140 F.

Stainless Steel Clamps and 5/16" hex head bolts are made from Type 300 Stainless Steel.





| MODEL NUMBER | PIPE SIZE | A WIDTH | B WIDTH | C HEIGHT | CARTON | PALLET QUANTITY | LIST PRICE, Each Piece |
|--------------|--------------|-------------|-------------|-------------|--------|--------------------|---------------------------|
| MI-ELB-150 | 1 1/2" Elbow | 1.90" (48) | 1.90" (48) | 4.46" (113) | 50 | 2,700 | \$17.90 |
| MI-ELB-200 | 2" Elbow | 2.31" (59) | 2.31" (59) | 5.17" (131) | 20 | 1,680 | \$19.35 |
| MI-ELB-300 | 3" Elbow | 3.44" (87) | 3.44" (87) | 7.87" (200) | 20 | 560 | \$29.60 |
| MI-ELB-400 | 4" Elbow | 4.44" (113) | 4.44" (113) | 9.63" (245) | 6 | 294 | \$41.60 |

| CROSS REFERENCE | | | | | | | |
|-----------------|-------|--------|-------|---------|-------|--|--|
| MIFAB | ANACO | FERNCO | HUSKY | MISSION | PASCO | | |
| MI-TEE-150 | - | QT-150 | - | MTY 150 | 5715 | | |
| MI-TEE-200 | - | QT-200 | - | MTY 200 | 5722 | | |
| MI-TEE-300 | - | QT-300 | - | MTY 300 | 5733 | | |
| MI-TEE-400 | - | QT-400 | - | MTY 400 | 5744 | | |

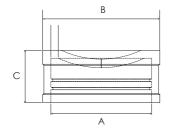




MI-EC-HB

END CAP WITH HOSE BIBB





MIFAB's flexible rubber end caps with hose bibb are used to cap pipe ends, cleanouts and open pipes. They are suitable for above ground or underground use on cast iron, steel, PVC or ABS pipes.

5/16" driver required to tighten bolts to 60 lbs. torque. All models are manufactured in compliance with IAPMO PS 90-06 and CSA B602-2016. Non constant temperature rating is 140 F.

Stainless Steel Clamp and 5/16" hex head bolt are made from Type 300 Stainless Steel.

"MIFAB manufactures a quality coupling, easy to install, and definitely a time saver."

- Forest Powell, General Foreman, Collins Plumbing, San Diego, CA

| MODEL NUMBER | PIPE SIZE | A WIDTH | B WIDTH | C HEIGHT | CARTON QUANTITY | LIST PRICE, Each Piece |
|--------------|-----------|-------------|-------------|-------------|--------------------|---------------------------|
| MI-EC-150-HB | 1 1/2" | 1.61" (41) | 1.95" (50) | 1.15" (29) | 50 | \$58.00 |
| MI-EC-200-HB | 2" | 1.94" (49) | 2.48" (63) | 1.25" (32) | 50 | \$60.00 |
| MI-EC-300-HB | 3" | 3.09" (79) | 3.63" (92) | 1.39" (35) | 40 | \$62.00 |
| MI-EC-400-HB | 4" | 3.96" (101) | 4.60" (117) | 1.65" (42) | 20 | \$64.00 |
| MI-EC-500-HB | 5" | 5.03" (128) | 5.85" (149) | 2.09" (53) | 10 | \$66.00 |
| MI-EC-600-HB | 6" | 5.73" (146) | 6.62" (168) | 2.20" (56) | 10 | \$78.00 |

CROSS REFERENCE

| MIFAB | ANACO | FERNCO | HUSKY | MISSION | PASCO |
|--------------|-------|--------|-------|----------|--------|
| MI-EC-150-HB | - | HBC-1 | - | 0701 011 | 4857HB |
| MI-EC-200-HB | - | HBC-2 | - | 0702 514 | 4858HB |
| MI-EC-300-HB | - | HBC-3 | - | 0703 512 | 4859HB |
| MI-EC-400-HB | - | HBC-4 | - | 0704 510 | 4860HB |
| MI-EC-500-HB | - | - | - | 0705 517 | - |
| MI-EC-600-HB | - | - | - | 0706 515 | - |



MI-HUB

SHIELDED NO HUB COUPLINGS

Specification: MIFAB® Series MI-HUB (specify size) shielded no hub couplings are manufactured with gaskets made from neoprene that meets the requirements of ASTM C-564 housed inside a Type 301 stainless steel corrugated shield. Two (2" through 4" size), four (6" through 10" size) or six (12" and 15" sizes) Type 301 stainless steel clamps tightened with 5/16" Type 305 stainless steel hex head screws surround the shield to provide the sealing force. MI-HUB Series Couplings are tested and certified to the ASTM-#C1277-2018,, CISPI 310-2010, and CSA B602-2016 (File # 247608) Standards and are listed with IAPMO and NSF certified to CISPI 310. Also tested and certified by Intertek Testing Services to CAN/ULC S102.2-07 "Smoke Test." NSF Certified to the CISPI 310 Standard.

Function: Used to provide a positive and significant seal between no hub cast iron pipe and fittings.

Material Specifications:

Bands - Type 301 AISI stainless steel (Minimum tensile 165,000 psi).

Eyelets - Type 301 AISI stainless steel.

Gasket - Neoprene - meeting the requirements of ASTM C-564.

Screw Housing - Type 304 AISI stainless steel.

Screws - Type 305 AISI stainless steel, 5/16" Hex head / Shoulder.

Shield - Type 301 AISI stainless.








Performance Specifications:

- Tested to maintain 4.3 psi of water pressure (typical 10' head).
- Requires a 5/16" hex head

| MODEL NUMBER | PIPE SIZE (NOMINAL DIA.) | (L) Length (Coupling) | INSTALLATION Torque (In LBS) | NUMBER OF CLAMPS PER COUPLING | BAND WIDTH (Clamp) |
|--------------|-----------------------------|-----------------------------|------------------------------------|-------------------------------------|--------------------------|
| MI-HUB-1.5 | 1 ½" | 2 1/8" | 60 | 2 | 9/16" |
| MI-HUB-2x1.5 | 2 x 1 ½" | 2 1/8" | 60 | 2 | 9/16" |
| MI-HUB-2 | 2" | 2 1/8" | 60 | 2 | 9/16" |
| MI-HUB-3 | 3" | 2 1/8" | 60 | 2 | 9/16" |
| MI-HUB-3x2 | 3" x 2" | 2 1/8" | 60 | 2 | 9/16" |
| MI-HUB-4 | 4" | 2 1/8" | 60 | 2 | 9/16" |
| MI-HUB-4x2 | 4" x 2" | 2 1/8" | 60 | 2 | 9/16" |
| MI-HUB-4x3 | 4" x 3" | 2 1/8" | 60 | 2 | 9/16" |
| MI-HUB-5 | 5" | 3" | 60 | 4 | 9/16" |
| MI-HUB-6 | 6" | 3" | 60 | 4 | 9/16" |
| MI-HUB-8 | 8" | 4" | 60 | 4 | 9/16" |
| MI-HUB-10 | 10" | 4" | 60 | 4 | 9/16" |
| MI-HUB-12 | 12" | 5.43" | 60 | 6 | 9/16" |
| MI-HUB-15 | 15" | 5.43" | 60 | 6 | 9/16" |
| | 1 | | I | | |

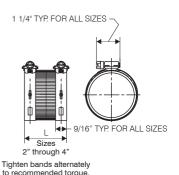




5/16" HEX HEAD

then outside bands

3/4" TYP. FOR ALL SIZES





CALIFORNIA PROPOSITION 65 WARNING. This product contains chemicals known to the State of California to cause cancer and birth defects or other reproductive harm.





MIFAB MI-HUB NO HUB COUPLINGS FEATURES AND BENEFITS

1) Stainless Steel Shield

A corrugated stainless steel shield provides a solid surface for the bands to tighten against to ensure a uniform grip around the pipe / fittings.

2) Mechanical Interlocking Clamp Design

A one piece stainless steel screw housing mechanically interlocks the housing to the stainless steel band. This one piece housing eliminates leak paths than can develop with welded or staked clamps.



The stainless steel clamp bands can move independently from the corrugated stainless steel shield. This independence prevents the shield from crimping during tightening which can lead to leaks.

"We brought Mifab couplings into our inventory and have been very happy with them. Great Price Point, and readily available."

- John Kozel, WinSupply, Ontario, CA

4) 5/16" Hex Head Screw

The stainless steel 5/16" hex head screw is engineered to accept 60-inch pounds of installation torque to ensure a secure band / shield assembly around the pipe / fittings.

5) Formed Gasket Design

The gasket is designed to form fit around the pipe and the inside of the shield so that when the clamping forces are applied, a superior sealing pressure and holding power is achieved. MIFAB's gaskets are made from neoprene which meets the requirements of ASTM C564.

6) Approvals

MIFAB's MI-HUB Series of no hub couplings are tested and certified to the following Standards:


ASTM C-564, ASTM #C1277-2018, CISPI 310-2010, CSA B602-2016 and CAN/ULC S102.2-07 "Smoke Test."

They are also listed with I.A.P.M.O.


They are NSF Certified to the CISPI 310 Standard.











CALIFORNIA PROPOSITION 65 WARNING. This product contains chemicals known to the State of California to cause cancer and birth defects or other reproductive harm.

Toll Free: 1-800-465-2736, Fax: 1-773-341-3049





MIFAB NO HUB COUPLINGS INSTALLATION INSTRUCTIONS

The following installation instructions provide guidelines for joining MIFAB's MI-HUB Series of shielded no hub couplings to no hub pipe and fittings in accordance with standard industry practice.

Note that each City, State, Province or Region may have governing codes, engineering requirements and local practices of the plumbing trade that must be followed.

A correctly calibrated torque wrench set at 60-inch pounds should always be used when installing MIFAB's no hub couplings. If power tools are used, they should be calibrated to torque only to 60-inch pounds.

- 1) Ensure that the pipe ends are cut square.
- 2) Place the neoprene gasket onto the end of one piece of pipe / fitting and the stainless steel clamp assembly over the other piece of pipe / fitting to be joined.
- 3) Place the second piece of pipe end into gasket, firmly placing both ends against the rib or shoulder in the center of the gasket.
- 4) Ensure that the pipe / fittings to be joined are aligned, then slide the loose coupling over the gasket so that the gasket is completely covered.
- 5) For MIFAB's 2", 3" and 4" no hub couplings with two sealing bands, use a torque wrench to tighten the stainless steel screws alternately to 60 inch pounds torque.

MIFAB's 5", 6", 8", and 10" no hub couplings have four sealing bands. Tighten the bands to 60-inch pounds torque in the following sequence: Start on the side of the joint with the smaller diameter (see detail A) and torque as follows:

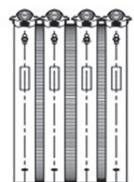
MIFAB's 12" no hub couplings have six sealing bands. Tighten the bands to 60-inch pounds torque in the following sequence: Start on the side of the joint with the smaller diameter (see detail B) and torque as follows:

The large side and small size refer to if a fitting is being used with a straight pipe. Typically the fitting has a larger diameter compared to straight pipe.

"Pricing is competitive with local stock."

Action Plumbing Supply, Florida

small side large side
1 2 3 4



DETAIL B

"Our largest multi-family contractors have had huge success with the MI-HUB NSF approved standard no hub couplings. We now have multiple wholesalers buying direct containers and the success has anchored us closer to these massive contractors.

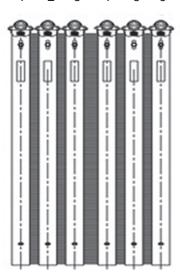
The MI-HUB NSF couplings are being installed in volume in the City of Oakland.
Oakland has the toughest municipal addendum to the California State Plumbing Code to prohibit cheap import untested couplings. We have earned their support through quality manufacturing and NSF compliance testing.

MIFAB's MI-XHUB couplings have been tested to the tough FM-1680 Standard. These couplings go in clean, fast and without any issues."

 Corey Kliman, owner, Kliman Sales, San Jose, CA

12" SIZE

small large side side



CALIFORNIA PROPOSITION 65 WARNING. This product contains chemicals known to the State of California to cause cancer and birth defects or other reproductive harm.

DETAIL A





IAPMO RESEARCH AND TESTING, INC.

5001 East Philadelphia Street, Ontario, California 91761-2816 • (909) 472-4100 Fax (909) 472-4244 • www.iapmo.org









ERTIFIC

IAPMO Research and Testing, Inc. is a product certification body which tests and inspects samples taken from the supplier's stock or from the market or a combination of both to verify compliance to the requirements of applicable codes and standards. This activity is coupled with periodic surveillance of the supplier's factory and warehouses as well as the assessment of the supplier's Quality Assurance System. This listing is subject to the conditions set forth in the characteristics below and is not to be construed as any recommendation, assurance or guarantee by IAPMO Research and Testing, Inc. of the product acceptance by Authorities Having Jurisdiction.

This certificate is not evidence of current listing. To verify listing status, visit the IAPMO R&T Product Listing Directory at pld.iapmo.org

Effective Date: June 2019 Void After: June 2024 File No. 5226

Product: Hubless Cast Iron Pipe Couplings

Issued To: Mifab, Inc.

> 1321 West 119th Street Chicago, IL 60643

Identification: Gasket shall be marked with raised letters with pipe size, country of origin,

> manufacturer's name or trademark, "C564", and "CSA B602" with latest revision. The band of coupling shall be marked with the pipe size. The screw housing shall be marked with manufacturer's name or trademark, country of origin and the words "ALL STAINLESS" or "ALL SS". The coupling assembly shall also be permanently marked with the pipe material for which the coupling is designed. The gasket and bands shall

also bear the cUPC® certification mark.

Characteristics: An elastomeric coupling and 300 series stainless steel shield & bands for use

in joining hubless cast iron soil pipe and fittings in drainage, waste and vent systems. To be istalled with IAPMO listed pipe and fittings and in accordance with the manufacturer's instructions and the requirements of the latest edition of the

Uniform Plumbing Code.

Products listed on this certificate have been tested by an IAPMO R&T recognized laboratory. This recognition has been granted based upon the laboratory's compliance

to the applicable requirements of ISO/IEC 17025.

Products are in compliance with the following code(s):

Uniform Plumbing Code (UPC®) National Plumbing Code of Canada International Plumbing Code (IPC®)

Products are in compliance with the following standard(s):

ASTM C1277-2018 (excluding Annex A1) and CSA B602-2016.

MI-HUB-1.5 MI-HUB-6 MT-HUB-10 MT-HUB-8 MT-HUB-12 MI-QHUB-150 MI-HUB-15 MI-QHUB-2 MI-QHUB-3 MI-HUB-2 MI-OHUB-4 MI-HUB-3 MI-OHUB-5 MI-HUB-3X2 MI-HUB-4 MI-QHUB-6 MI-HUB-4X3 MI-OHUB-8 MI-HUB-5

CEO, The IAPMO Group

This listing period is based upon the last date of the month indicated on the Effective Date and Void After Date shown above. Any change in material, manufacturing process, marking or design without having first obtained the approval of the Product Certification Committee, or any evidence of non-compliance with applicable codes and standards or of inferio workmanship, may be deemed sufficient cause for revocation of this listing. Production of or reference to this form for advertising purposes may be made only by specific written permission of IAPMO Research and Testing, Inc. Any alteration of this certificate could be grounds for revocation of the listing. This document shall be reproduced in its entirety.



CALIFORNIA PROPOSITION 65 WARNING. This product contains chemicals known to the State of California to cause cancer and birth defects or other reproductive harm.

Toll Free: 1-800-465-2736, Fax: 1-773-341-3049







Certificate of Compliance

Certificate: 2199383

Master Contract: 247608

Project: 2199383

Date Issued: November 17, 2011

MIFAB, Inc. 1321 West 119th St Chicago, IL 60643

USA

Attention: Mr. Mike Whiteside

The products listed below are eligible to bear the CSA Mark shown



Issued by:

Kelly Yaremko

PRODUCTS

CLASS – 7021 01 PIPE AND PIPE FITTINGS Mechanical Joints (Non-Transition Type) CLASS – 7021 02 PIPE AND PIPE FITTINGS Mechanical Coupling

Mechanical Joint (MJ) couplings, for use with plain-end cast iron soil pipe and pipe fittings: Same size pipe fittings; 1-1/2, 2, 3, 4, 5, 6, 8, 10 inch. Reduced size pipe fittings; $2 \times 1-1/2$, 3×2 , 4×3 , 4×2 inch.

APPLICABLE REQUIREMENTS

CSA Standard CSA-B70-02 Cast Iron Soil Pipe, Fittings and Means of Joining

CSA Standard CSA-B602-05 Mechanical Couplings for Drain, Waste, and Vent Pipe and Sewer Pipe

MARKINGS

Submittor's name and/or CSA file number 247608, model designation and the CSA Mark appear in a permanent manner on each unit.

O:\ML\247608-2199383.doc

Page 1







Supplement to Certificate of Compliance

Certificate: 2199383

Master Contract: 247608

The products listed, including the latest revision described below, are eligible to be marked in accordance with the referenced Certificate.

Product Certification History

| Project | Date | Description |
|---------|--------------|-----------------------------------------------------------------------------------------------------------------------------------------------------|
| | | |
| 2475972 | Nov 17, 2011 | Update report to update Applicable Requirements |
| 2199383 | Aug 6, 2009 | Original Certification. |
| | | Listee MIFAB 247608 MI-HUB-150 MI-HUB-2 MI-HUB-3 MI-HUB-4 MI-HUB-5 MI-HUB-6 MI-HUB-8 MI-HUB-10 MI-HUB-2150 MI-HUB-32 MI-HUB-43 MI-HUB-43 MI-HUB-42 |

"MIFAB's transition couplings are a great quality product for the money plus having a local rep's stock almost in our backyard makes it easy to pick up the One Off odd balls."

- Allan Pollock, REX Pipe & Supply, Lorain, Ohio

DQD 507 Rev. 2004-06-30

age 1



MI-XHUB

HEAVY DUTY SHIELDED NO HUB COUPLINGS

Specification: MIFAB® Series MI-XHUB (specify size) heavy duty shielded no hub couplings are manufactured with gaskets made from neoprene that meets the requirements of ASTM C-564 housed inside a Type 304 stainless steel corrugated shield. Four (2" through 4" size), six (5" through 15" size) Type 304 stainless steel clamps tightened with 3/8" Type 305 stainless steel hex head screws surround the shield to provide the sealing force. MI- XHUB Series Couplings are tested and certified to the ASTM-C1540-2015 and CSA B602-2016 Standards and are listed with IAPMO. The MI-XHUB are also tested and certified by Intertek Testing Services to the CAN/ULC S102.2-10 "Smoke Test". The MI-XHUB are tested by I.A.P.M.O. to comply to the FM 1680-1989 Standard (except for markings).

Function: Used to provide a positive and significant seal between no hub cast iron pipe and fittings.



Material Specifications:

Bands - Type 304 AISI stainless steel (Minimum tensile 165,000 psi). Eyelets - Type 304 AISI stainless steel.

Gasket - Neoprene - meeting the requirements of ASTM C-564. Screw Housing - Type 304 AISI stainless steel.

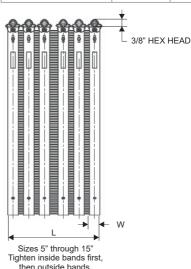
Eyelets - Type 304 AISI stainless steel.

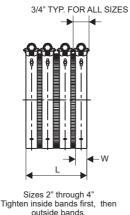
Screws - Type 305 AISI stainless steel, 3/8" Hex head / Shoulder.

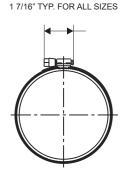
Shield - Type 304 AISI stainless steel painted red for easy identification.

| MODEL NUMBER | PIPE SIZE (NOMINAL DIA.) | (L) LENGTH (COUPLING) | INSTALLATION TORQUE (IN LBS) | NUMBER OF CLAMPS PER COUPLING | (W) BAND WIDTH (CLAMP) |
|--------------|--------------------------------|-----------------------------|------------------------------------|----------------------------------------|---------------------------------|
| MI-XHUB-1.5 | 1 1/2" | 3" | 80 - 100 | 4 | 9/16" |
| MI-XHUB-2 | 2" | 3" | 80 - 100 | 4 | 9/16" |
| MI-XHUB-3 | 3" | 3" | 80 - 100 | 4 | 29/64" |
| MI-XHUB-3x2 | 3" x 2" | 3" | 80 - 100 | 4 | 29/64" |
| MI-XHUB-4 | 4" | 3" | 80 - 100 | 4 | 9/16" |
| MI-XHUB-4x2 | 4" x 2" | 3" | 80 - 100 | 4 | 9/16" |
| MI-XHUB-4x3 | 4" x 3" | 3" | 80 - 100 | 4 | 9/16" |
| MI-XHUB-5 | 5" | 4" | 80 - 100 | 6 | 9/16" |
| MI-XHUB-6 | 6" | 4" | 80 - 100 | 6 | 9/16" |
| MI-XHUB-8 | 8" | 4" | 80 - 100 | 6 | 9/16" |
| MI-XHUB-10 | 10" | 4" | 80 - 100 | 6 | 9/16" |
| MI-XHUB-12 | 12" | 5.43" | 80 - 100 | 6 | 5/8" |
| MI-XHUB-15 | 15" | 5.43" | 80 - 100 | 6 | 5/8" |
















MIFAB MI-XHUB NO HUB COUPLINGS FEATURES AND BENEFITS









1) Red Shield

A distinctive red stainless steel shield easily identifies MIFAB's heavy duty MI-XHUB no hub couplings.

2) Mechanical Interlocking Clamp Design

A one piece stainless steel screw housing mechanically interlocks the housing to the stainless steel band. This one piece housing eliminates leak paths that can develop with welded or staked clamps.

3) Floating Eyelet Design

The stainless steel clamp bands can move independently from the corrugated stainless steel shield. This independence prevents the shield from crimping during tightening which can lead to leaks.

"I don't even have to think about it. I consider MIFAB to be our partner, not merely our vendor."

- Tom Babcock, Kast Marketing, Chicago, IL

4) 3/8" Hex Head Screw

The stainless steel 3/8" hex head screw is engineered to accept 80-inch pounds of installation torque to ensure a secure band / shield assembly around the pipe / fittings.

5) Formed Gasket Design

The gasket is designed to form fit around the pipe and the inside of the shield so that when the clamping forces are applied, a superior sealing pressure and holding power is achieved. MIFAB's gaskets are made from neoprene which meets the requirements of ASTM C564.

6) Approvals

MIFAB's MI-XHUB Series of no hub couplings are tested and certified to the following Standards:

ASTM C-564, ASTM C1540-2015 and CSA B602-2016 and are also listed with I.A.P.M.O. The MI-XHUB are also tested and certified by Intertek Testing Services to the CAN/ULC S102.2-10 "Smoke Test". The MI-XHUB are tested by I.A.P.M.O. to comply to the FM 1680-1989 Standard (except for markings).

CALIFORNIA PROPOSITION 65 WARNING. This product contains chemicals known to the State of California to cause cancer and birth defects or other reproductive harm.

Toll Free: 1-800-465-2736, Fax: 1-773-341-3049





MIFAB XHUB COUPLINGS INSTALLATION INSTRUCTIONS

The following installation instructions provide guidelines for joining MIFAB's MI-XHUB Series of shielded no hub couplings to no hub pipe and fittings in accordance with standard industry practice.

Note that each City, State, Province or Region may have governing codes, engineering requirements and local practices of the plumbing trade that must be followed.

A correctly calibrated torque wrench set at 80-inch pounds should always be used when installing MIFAB's no hub couplings. If power tools are used, they should be calibrated to torque only to 80-inch pounds.

- 1) Ensure that the pipe ends are cut square.
- 2) Place the neoprene gasket onto the end of one piece of pipe / fitting and the stainless steel clamp assembly over the other piece of pipe / fitting to be joined.
- 3) Place the second piece of pipe end into gasket, firmly placing both ends against the rib or shoulder in the center of the gasket.
- 4) Ensure that the pipe / fittings to be joined are aligned, then slide the loose coupling over the gasket so that the gasket is completely covered.
- 5) For MIFAB's 2", 3" and 4" no hub couplings with four sealing bands, use a torque wrench to tighten the bands to 80-inch pounds torque in the following sequence:

Start on the side of the joint with the smaller diameter (see detail A) and torque as follows:

2,1 - 2,1 - 3,4 - 3,4 - 2,1 - 3,4

MIFAB's 5", 6", 8", 10" and 12" no hub coup lings have six sealing bands. Tighten the bands to 80-inch pounds torque in the following sequence: Start on the side of the joint with the smaller diameter (see detail B) and torque as follows:

3,2,1 - 3,2,1 - 4,5,6 - 4,5,6 - 3,2,1 - 4,5,6


The large side and small size refer to if a fitting is being used with a straight pipe. Typically the fitting has a larger diameter compared to straight pipe.

"My favorite thing about MIFAB is the great people. They are wonderful starting with the Owner, the Sales Managers and right on down the line *Dan Thomas, Ben Thomas and Associates, Shade Gap, PA

2" thru 4" small large side side 1 2 3 4 DETAIL A

All sales subject to MIFAB's® Terms and Warranties. Please refer to inside front cover.

<u>DETAIL B</u>



5" thru 10"

large

side

small

side





IAPMO RESEARCH AND TESTING, INC.

5001 East Philadelphia Street, Ontario, California 91761-2816 • (909) 472-4100 Fax (909) 472-4244 • www.iapmo.org









ERTIFICATE OF LISTING

IAPMO Research and Testing, Inc. is a product certification body which tests and inspects samples taken from the supplier's stock or from the market or a combination of both to verify compliance to the requirements of applicable codes and standards. This activity is coupled with periodic surveillance of the supplier's factory and warehouses as well as the assessment of the supplier's Quality Assurance System. This listing is subject to the conditions set forth in the characteristics below and is not to be construed as any recommendation, assurance or guarantee by IAPMO Research and Testing, Inc. of the product acceptance by Authorities Having Jurisdiction.

This certificate is not evidence of current listing. To verify listing status, visit the IAPMO R&T Product Listing Directory at pld.iapmo.org

Effective Date: June 2019 Void After: June 2024 File No. 5225

Heavy Duty Shielded Couplings Joining Product :

Hubless Cast Iron Soil Pipe and Fittings

Issued To: Mifab, Inc.

> 1321 West 119th Street Chicago, IL 60643

Each clamp assembly shall be permanently marked with the manufacturer's name or Identification:

U.S. registered trademark, the country of origin, "all stainless" and the pipe size for which it is designed. Gaskets shall be marked with the manufacturer's name or symbol, the pipe size and material and class (such as NH, SV, XH), the year of manufacture, country of origin and the ASTM specification designation. Each major component shall be permanently marked with "CSA B602". The product shall also bear

the cUPC® certification mark.

Characteristics: Heavy Duty Shielded Couplings to be installed in accordance with the manufacturer's

instructions and the latest edition of the Uniform Plumbing Code.

Products listed on this certificate have been tested by an IAPMO R&T recognized laboratory. This recognition has been granted based upon the laboratory's compliance

to the applicable requirements of ISO/IEC 17025.

Products are in compliance with the following code(s):

Uniform Plumbing Code (UPC $^{\circledR}$) National Plumbing Code of Canada International Plumbing Code (IPC®)

Products are in compliance with the following standard(s):

ASTM C1540-2015 (excluding Annex A1) and CSA B602-2016

MODELS .

MI-XHUB-2

MI-XHUB-3

MI-XHUB-4

MI-XHUB-5

MI-XHUB-6

MI-XHUB-8

MI-XHUB-10 MT-XHUB-12

MI-XHUB-1.5

MI-XHUB-3X2

MI-XHUB-4X3

MI-XHUB-15

This listing period is based upon the last date of the month indicated on the Effective Date and Void After Date shown above. Any change in material, manufacturing process marking or design without having first obtained the approval of the Product Certification Committee, or any evidence of non-compliance with applicable codes and standards or of inferior workmanship, may be deemed sufficient cause for revocation of this listing. Production of or reference to this form for advertising purposes may be made only by specific written permission of IAPMO Research and Testing, Inc. Any alteration of this certificate could be grounds for revocation of the listing. This document shall be







TEST REPORT



Ph: 909.472.4100 • Fax 909.472.4243 • Web: www.iapmo.org 5001 East Philadelphia Street • Ontario, California 91761-2816 - USA

Report Number: 321-11031 Project No.: 18826

Report Issued: June 8, 2011

Client: Mifab

1321 West 119th street Chicago, IL 60643

Contact: Michael Whiteside

Source of Samples: The samples were shipped by the manufacturer, and received by IAPMO R&T Lab

in good condition on March 31, 2011.

Date of Testing: April 08, 2011 to June 8, 2011

Sample Description: Heavy Duty Hubless Couplings

Model nos: MI-XHUB-150, MI-XHUB-2, MI-XHUB-3, MI-XHUB-4",

MI-XHUB-5, MI-XHUB-6, MI-XHUB-8 and MI-XHUB-10.

Each unit consisted of a rubber gasket, a corrugated stainless steel shield, and

stainless steel bands / clamp assembly.

Scope of Testing: The purpose of the testing was to determine if the samples tested of the

hubless couplings met the applicable requirements of FM 1680-1989, entitled "Approval Standard for Couplings Used in Hubless Cast Iron Systems for Drain, Waste or Vent, Sewer, Rainwater or Storm Drain Systems Above and Below

Ground, Industrial/Commercial and Residential".

Conclusion: The samples tested of the heavy duty hubless couplings models shown above, from Mifab, complied with all the applicable requirements of FM 1680-1989, Except for 4.1 Markings.

By our signatures below, we certify that all the testing and sample preparation for this report was performed under continuous, direct supervision of IAPMO R&T Lab, unless otherwise noted.

Tested by:

Reviewed by:

Hanks Ninh, Project Engineer

Ken Wijaya, Sr. Laboratory Director

Page 1 of 9

This report may not be copied, except in its entirety, without the written permission of IAPMO R&T Lab





REGULAR DUTY (MI-HUB) VS. HEAVY DUTY (MI-XHUB NO HUB COUPLINGS)

MIFAB's Series of MI-HUB and MI-XHUB no hub couplings are designed and engineered to connect cast iron pipe and fittings together. MIFAB's flexible stainless steel shield provides adjustability to the installing contractor when working with cast iron pipe and fittings that are over or undersized to ensure a quality system and labor savings.

MIFAB's MI-HUB Series is a "regular duty" no hub coupling tested and certified to the ASTM ##C1277-2018,, ASTM C564, CISPI 310-2010 and CSA B602-2016 Standards and are listed with IAPMO and NSF certified to CISPI 310. They are also tested by Intertek Testing Services to CAN / ULC S102.2-07 "smoke test".

Storm and Sanitary drainage systems are generally considered to be "low pressure" systems under normal conditions. This changes when a blockage in the line occurs and the resulting build up of water can greatly increase the pressure within the system.

High pressures can also occur in plumbing systems when lower level parking garages and multistory lobbies are built. Often, the design of these structures does not allow for relief in the sanitary systems for four floors or more. The condition known as "Hydraulic Jump" can lead to surges and pressure at any change of direction; especially at the base of the stack. Storm systems have even a greater risk of high line pressure occurrences since they are often not relieved for the total height of the structure.

Underground piping systems have different issues and risks not found above ground. Movement of the earth during back filling and settling of trench beddings is common. In addition, areas of seismic activity, unstable soil conditions caused by thermal effects (expansion and contraction), environments of high corrosion and high groundwater tables can lead to separation of joints without visibility to the installer.

Failure of the piping system due to high line pressures and faulty underground installations can lead to pipes leaking /breaking at their joints. The resulting water leaks can cause damage within the building, affecting equipment, furniture, machinery and the building structure. Plumbing Engineers should consider specifying MIFAB's "heavy duty" no hub couplings to minimize these risks.

MIFAB's MI-XHUB Series is a "heavy duty" no hub coupling tested and certified to the ASTM # C1540-2011, ASTM C564 and CSA B602-2016 Standards and listed with IAPMO. The MI-XHUB Series has also been tested by IAPMO to the FM1680-1989 Standard (except for markings).

The MI-XHUB Series provides a more rigid joint connection than the MI-HUB Series because it has a wider shield and a greater number of stainless steel clamps. These additional clamps, which need to be torqued to 80/100 inch pounds, make a more uniformly rigid joint with the load supported at the outer edges of the coupling and the centerline of the joint. The additional clamps also increase the surface bearing contact between the coupling and the pipe / fittings to reduce joint movement at high internal line pressures. In comparison, the industry's "regular duty" no hub couplings have two fewer clamps and are torqued only to 60 inch pounds.

MIFAB's MI-XHUB Series of heavy duty no hub couplings is the specifier's ideal choice for the most demanding conditions.

"I feel comfortable calling MIFAB to ask for advice and assistance."

- Joe Ficek, Grumman Butkus Consulting Engineers, Chicago, IL

REQUIRED USE OF HANGERS AND SUPPORTS

To ensure optimum performance of a no hub cast iron pipe and fittings connected with MIFAB's no hub couplings, please consider the following:

1. <u>UNDERGROUND INSTALLATIONS:</u>

No hub cast iron pipe in trenches should be continuously supported on undisturbed earth, compacted fill or on masonry blocks at each joint connection. The line and grade of the pipe must be correct. Each vertical unsupported branch of pipe must be securely staked in order to maintain stability during backfilling and pouring of concrete. The pipe should be stabilized in the correct position by partial backfilling and cradling to ensure the proper alignment during backfilling. Ensure that large rocks and / or other large objects are not dropped into the trench on top of the piping system.

2. VERTICAL PIPE INSTALLATIONS:

No hub cast iron pipe and fittings installed vertically should be secured with floor clamps at each stack base and at each story height or at intervals close enough to maintain system alignment.

3. HORIZONTAL PIPE INSTALLATIONS:

No hub cast iron pipe and fittings installed horizontally should have pipe hangers installed per the local plumbing code to ensure proper alignment and grade to prevent shear. Horizontal piping should be supported at five foot intervals except that pipe exceeding five feet in length may be supported at ten foot intervals. Hangers should be installed at each horizontal branch connection. Hangers and supports should be installed within 18" of the no hub coupling. The bases of cast iron stacks should be supported on concrete, on brick laid in cement, by metal brackets attached to the building or by local plumbing code approved installations. Large diameter pipe (six inches and larger) should be braced at changes of direction to prevent horizontal movement.

Closet bends, traparms, traps and other branches should be securely supported by a clevis type hanger, strapping or cradled underneath by earth and secured above by a suitable material to provide a firm contact between the pipe and the building in order to prevent movement in any direction and to ensure the stability of the piping system.

Note: All pipe connections should be made and supported in accordance to local plumbing codes.

CALIFORNIA PROPOSITION 65 WARNING. This product contains chemicals known to the State of California to cause cancer and birth defects or other reproductive harm.

Toll Free: 1-800-465-2736, Fax: 1-773-341-3049





MI-TORQUE TORQUE WRENCH 60 IN. - LBS.

SPECIFICATION: MIFAB® MI-TORQUE black handled 60 in. – lbs. steel torque wrench with 5/16" hex drive.

FUNCTION: The MI-TORQUE wrench is used to tighten MIFAB's MI-HUB Series of regular duty no hub couplings and any other brand of regular duty no hub couplings to 60 in. - lbs. in order to connect No-Hub soil pipe. The MI-TORQUE wrench tightens with a ratchet action and slips at the 60 in. - lbs. preset torque limit to avoid over tightening. The T-shaped handle provides good leverage for the operator and fast and easy one - handed tightening in the right hand direction.





Ideal Lowell Ridgid 8-9995 3T000 902

"MIFAB commercial plumbing products have you covered so nothing you need slips through your hands." - Richard Aliff, BNK Engineering, Raleigh, NC

TESTING AND INSPECTION OF NO HUB COUPLINGS

It is important to test all cast iron piping installations for leaks after the roughing in has been completed. Before testing, the installer should notify the inspector of the local administrative authority having jurisdiction over plumbing installations. Leave concealed work uncovered until the required tests are performed and the system receives approval.

Note: In all installations, installers should be aware of local conditions, codes and regulations. Comply with all local codes, regulations, manufacturers' instructions and architect engineer specifications.

WATER OR HYDROSTATIC TESTING

This is the most common type of test used to test a completed cast iron soil pipe installation, and it is the test most often recommended by plumbing codes. Its purpose is to check the installation for leaks and to correct these prior to putting the system into service. Use the following steps to perform a water test: (Note: MIFAB does not recommend an air test)

- Since visual inspection of the system is required, conduct this test prior to enclosing above ground installations, or backfilling below-ground installations.
- Isolate each floor or section being tested by inserting plugs into the test tees in the stacks.
- 3. Plug or cap all other openings with test plugs or test caps.
- Fill the system with water at its highest point. Do this slowly to allow any trapped air to escape as the water level rises. Note: Failure to remove entrapped air may cause faulty test results, so be sure all entrapped air has been removed to obtain reliable test results.
- As water fills a vertical pipe, it creates hydrostatic pressure. This pressure increases as the height of the water in the vertical pipe increases. MIFAB® recommends water testing with ten feet of hydrostatic pressure (4.3 pounds per square inch).

- After filling the stack to ten feet of head, visually inspect the section you are testing for any leaks around its joints with: the no hub couplings.
- In hub less systems, leaks can often be traced to no hub couplings that were not tightened properly to the recommended torque and / or with the correct tools such as a calibrated torque wrench. In these cases, correctly tightening the couplings should eliminate the leak.
- Water test each portion of the system for 15 minutes. This is sufficient time for any problems to be detected.
- 9. After a successful test, drain the system and prepare the next section for testing.



DID YOU KNOW?

MIFAB® BINDER AND PRICE BOOKS



COMPLETE MIFAB BINDER (with all product booklets inside) Lit # 001B



MPB-2019-USA Lit # 067



NH-2019 Lit # 044



CLPB-2019 Lit # 048



BEECO-2019-07 Lit # 071



AD-2017-USA Lit # 043



TSP-2017 Lit # 062



TD-2017 Lit # 046



TDSS-2016 Lit # 072



ACV Lit # 059



DB-2018 Lit # 070



CPORT-2019 Lit # 047



INT-2019 Lit # 095



HYDROMAX-2019 Lit # 082



FILCOTEN-2017 Lit # 076



ROOFGUARD-2018 Lit # 058







"We have used MIFAB no hub couplings for years without any issues and will continue to use them going forward."

- Frank Ferrara, Owner, Marli Mechanical, Woodbridge, Ontario, Canada NH-2019





Use the QR Code to download a digital copy of this catalog to you mobile device

Couplings LIT-044